

### **RAS Instructions**

to

Qtel Qatar (Qtel) Q.S.C.

The Supreme Council of Information and Communication Technology "ictQATAR"

**Consultation Document** 

## **Table of Contents**

1.1	Consultation Procedures	
	Executive Summary	5
	Policy Objectives and Legal Basis	8
3.1	Policy Goals, Objectives and Powers	
3.2	Legal Basis	
	The Regulatory Accounting System ("RAS")	11
4.1	Guiding principles	11
4.2	Elements of the RAS	
4.3	Extent of the RAS	
	4.3.1 Wholesale Fixed Network Access RRU	
44		
тТ		
	4.4.2 Cost of Efficient Service Provision	
4.5	Cost standard	
	4.5.1 FAC	19
	4.5.2 Cost Types	
4.6		
17		
4.10		
-	4.10.1 Description of the RAS	
	4.10.2 Cost model	27
	4.10.3 Separated Financial Statements	
	4.10.4 Audit and Statement of compliance	29
	Timeframe for implementing the RAS	31
5.1	RAS submissions – general provision	31
5.2	Specific provisions for RAS 2010, RAS 2011and RAS 2012	
۲I	Definitions and Acronyms	32
ίV	Table of Figures	36
Who	lesale Fixed Network Access RRU	38
	·	
	· ·	
	1.2 3.1 3.2 4.1 4.3 4.4 4.5 4.6 4.7 4.8 4.10 5.1 5.2 6 III (IV) Who w	Executive Summary

Other RRU	48
Reconciliation with Statutory Accounts: Income Sheet	49
Reconciliation with Statutory Accounts: Balance Sheet	49
Network cost statement	50
Transfer charge summary report	50

# 1 INSTRUCTIONS FOR RESPONDING TO THIS CONSULTATION

#### 1.1 Consultation Procedures

All interested parties are invited to submit responses to the questions specifically identified in this document and to provide their views on any other relevant aspects. Comments should reference the number of the question being addressed or the specific section of this document if not responding to a particular question.

ictQATAR asks that, to the extent possible, submissions be supported by examples or relevant evidence. Any submissions received in response to this consultation will be carefully considered by ictQATAR when progressing to revised RAS Instruction. Nothing included in this consultation document is final or binding. However, ictQATAR is under no obligation to adopt or implement any comments or proposals submitted.

Comments should be submitted by email to <a href="mailto:rschnepfleitner@ict.gov.qa">rschnepfleitner@ict.gov.qa</a> on 29 November 2012 at the latest. The subject reference in the email should be stated as "RAS Instruction 2012". It is not necessary to provide a hard copy in addition to the soft copy sent by email.

#### 1.2 Publication of Comments

In the interests of transparency and public accountability, ictQATAR intends to publish the submissions to this consultation on its website at <a href="www.ictqatar.qa">www.ictqatar.qa</a>. All submissions will be processed and treated as non-confidential unless confidential treatment of all or parts of a response has been requested.

In order to claim confidentiality for information in submissions that stakeholders regard as business secrets or otherwise confidential, stakeholders must provide a non-confidential version of such documents in which the information considered confidential is blacked out. This "blackened out" should be contained in square brackets. From the non-confidential version it has to be clear where information has been deleted. To understand where redactions have been made, stakeholders must add indications such as "business secret", "confidential" or "confidential information".

A comprehensive justification must be provided for each and every part of the submission required to be treated as confidential. Furthermore, confidentiality cannot be claimed for the entire or whole sections of the document as it is normally possible to protect confidential information with limited redactions.

While ictQATAR will endeavor to respect the wishes of respondents, in all instances the decision to publish responses in full, in part or not at all remains at the sole discretion of ictQATAR. By making submissions to ictQATAR in this consultation, respondents will be deemed to have waived all copyright that may apply to intellectual property contained therein.

For more clarification concerning the consultation process, please contact Dr. Rainer Schnepfleitner, Manager Economic & Licensing, <a href="mailto:rschnepfeitner@ict.gov.qa">rschnepfeitner@ict.gov.qa</a>.

### 2 Executive Summary

The State of Qatar has empowered and authorized the Supreme Council of Information and Communication Technology (ictQATAR) to liberalize and regulate the telecommunications sector under Decree Law 34 of 2006 and the Telecommunications Law (Telecommunications Law), and Executive By-Law 1 of 2009 for the Telecommunications Law (By-Law). These laws establish the objectives and legal framework for ictQATAR to create the appropriate legal and regulatory conditions for the development of sustainable competition in the telecommunications sector so that, amongst other things, telecommunications may become a factor for promoting social and economic development.

Under the Telecommunications Law and By-Law, ictQATAR has specific objectives and powers to ensure the prices and charges of service providers are efficiently cost-based and appropriately applied to products and services offered at a wholesale or retail level. Service providers are also subject to any related regulations, rules, orders, notices, decisions, directions and instructions, as well as telecommunications licenses issued to them. Together this comprises the Applicable Regulatory Framework (ARF) that applies to licensed telecommunications service providers.

Qatar Telecom (Qtel) Q.S.C. (**QTel**) was designated as a Dominant Service Provider (DSP) in various retail markets and wholesale markets in the telecommunications sector in Qatar<sup>1</sup>.

Designation as a DSP means QTel will be subject to specific provisions, obligations and remedies that are now part of the ARF or may be in the future, which apply to or will apply to DSPs, concerning conduct and activities in or connected with those relevant markets that include costing and accounting by the DSP.<sup>2</sup> These include access and interconnection pricing, accounting separation and tariffs based on efficient costs.

ictQATAR issued RAS Instructions in 2010 (ICTRA 08/10). Since then QTel has developed a Regulatory Accounting System (RAS) based on the financial year (FY) 2009. ictQATAR has reviewed the system and information supplied. In addition, ictQATAR has developed its own understanding of the current and likely future needs for cost and revenue data. In light of these developments, these new Instructions are issued to ensure the future submissions remain in line with Qatari requirements.

These RAS Instructions are formal Instructions to QTel to comply with the following:

- Prepare and participate in the further development of the RAS as approved by ictQATAR;
- Meet the timelines for the RAS implementation process according to the timelines set out in Section 5 Timeframe for implementing the RAS;
- Prepare and submit written reports, plans and responses to information requests from ictQATAR as part of the RAS; and
- Apply the RAS information in its own business systems and practices that relate to price setting and to demonstrate the application and implementation of the RAS system and information.

These requirements are immediate and will be on-going, subject to adjustments in the details and required timeframes, as specified by ictQATAR.

In arriving at these new Instructions, ictQATAR has provided QTel with a number of draft documents and discussion papers, including the following:

- Draft Direction and Instructions Regulatory Accounting System, 4 December 2009;
- Detailed output requirements and deliverables for the Regulatory Accounting System, 13 October 2009;
- Comments on the RAS and data relating to the 2009 RAS, specifically on 27 September 2012.

\_

<sup>1</sup> Recently Notice and Orders ICTRA 2011/10/31 of 31 October 2011

<sup>&</sup>lt;sup>2</sup> This includes obligations and remedies contained in the annexures to QTel's public telecommunications licenses, and in particular, annexures D (procedures for implementing and revising tariffs), F (interconnection, access and wholesale services), I (additional obligations of dominant service providers) and J (transitional provisions – including fast-track interconnection process).

The Regulatory Accounting System Instructions (**RAS Instructions**) relates specifically to QTel. The general principles contained herein would apply equally to any other Service Provider that was designated to be a DSP and on whom an Accounting Separation obligation was imposed.

These Instructions set out:

- The relevant provisions and requirements of the ARF in respect of a RAS;
- The objectives, function and tasks of the RAS;
- · The obligations of QTel in respect of the RAS; and
- The detailed regulatory accounting requirements.

The RAS provides a set of systems, processes, policies and procedures that enable QTel to establish a record keeping regime necessary to meet its regulatory obligations. These systems keep track of revenues, costs, assets and capital employed.

One of the key objectives of the RAS is to calculate, trace and analyze costs in order to demonstrate compliance with a cost orientation and non-discrimination obligation for regulated services. The main instruments of the RAS, which are depicted in Figure 1 below, are: (i) the Cost Model that forms the central part of the RAS (ii) the Separated Financial Statements; and, (iii) the Audit and Statement of Compliance.

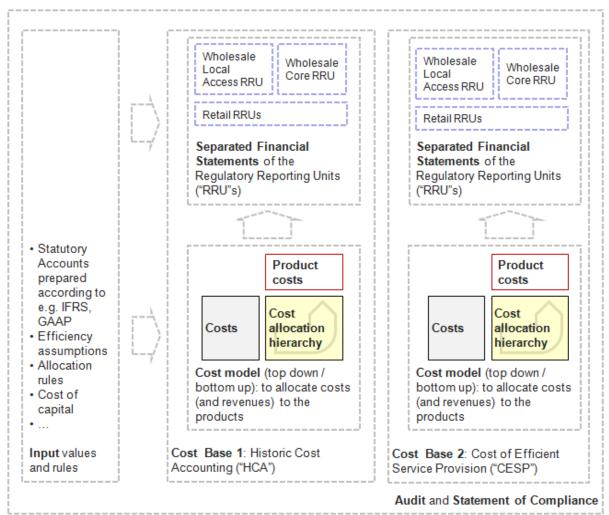


Figure 1 Simplified elements of the RAS showing two related reporting outputs

The Cost Model allocates costs and revenues in a causal manner to the DSP's products. The allocation of costs to service categories and products shall be subject to internationally agreed principles, of which cost causation is the most important.

The Separated Financial Statements (SFS), or Separated Accounts (SA), form a second main instrument of the RAS. They ensure that each Regulatory Report Unit (RRU) includes only costs and

revenues that are relevant to this RRU and its products. The Separated Financial Statements can indicate the existence or the absence of anti-competitive behavior.

The SFS shall include accounting statements that identify not only the overall RRU's profit and loss and balance sheet, but also more detailed analysis of individual products and services supplied by the RRUs. This must include sufficient detail to enable understanding of the nature of the cost components. This is required for ictQATAR to analyze the business and prices and so support ictQATAR in its obligations relating to price approvals and ensuring the best outcomes for the Qatari market.

Historic Cost Accounting (**HCA**) is required. The basis for historic costs is the statutory accounts and the audited annual financial statements.

The Cost of Efficient Service Provision (**CESP**), as prescribed by the Telecommunications Law, is required in addition to the HCA cost base. Further information and requirements regarding the introduction of CESP is included in section 4.4.2 Cost of Efficient Service Provision on page 17ff.

The RAS will cover the full extent of the DSP's operations. International (overseas) subsidiaries or group structures shall be reported on only if they materially impact domestic operations. In any event the international operations shall be included to enable clear reconciliation of the SFS with the company Statutory Accounts.

Question 1	Do you agree that currently Fully Allocated Cost (FAC) based on HCA is currently the
	required cost base and cost standard?
Question 2	Do you currently see addiditional bases required for regulatory controls? If yes, which
	bases do you foresee and why?

### 3 Policy Objectives and Legal Basis

These are formal Instructions from ictQATAR to QTel directing QTel to comply with the requirements outlined in these Instructions concerning the development and implementation of the RAS.

The objectives and legal basis for issuing these Instructions are outlined below.

### 3.1 Policy Goals, Objectives and Powers

ictQATAR has mandated objectives and goals to achieve under the Telecommunications Law. Article 2 outlines the main objectives that apply for the purposes of these Instructions on the RAS:

Article 2 (2) enhancing the telecommunications sector's performance in the State of Qatar through encouraging competition and fostering use of telecommunications;

Article 2 (5) encouraging sustainable investment in the telecommunications sector;

Article 2 (7) identifying and addressing anti-competitive practices in the telecommunications sector;

Article 2 (9) establishing a fair regime that meets the requirements of the competitive market place through the implementation of interconnection between service providers and all procedures related thereto:

Article 2 (12) ensuring that the regulation of the telecommunications sector remains in line with international rules; and

Article 2 (13) ensuring the orderly development and regulation of the telecommunications sector.

Article 4 empowers ictQATAR to set and enforce remedies to prevent anti-competitive practices (Article 4(4)), set the terms of interconnection and access between service providers (Article 4 (6)), safeguard the interests of customers (Article 4(8)), and require the provision of information relating to financial and accounting records (Article 4(10)).

Article 19 (1) of the Telecommunications Law also requires ictQATAR to undertake functions and duties in respect of interconnection and access to promote appropriate, effective low cost interconnection between telecommunications networks and promote access to facilities of other service providers to ensure interoperability.

Article 29 of the Telecommunications Law requires tariffs to be based on the cost of efficient service provision without excessive charges which may result from dominance. Under this Article 29, ictQATAR may issue decisions to amend tariffs where it finds they are not in line with the cost of service provision.

In order to achieve these objectives and goals, the ARF authorizes ictQATAR to impose requirements on DSPs to carry out or participate in the preparation of a cost study and, if necessary, adopt business and accounting practices to separate and determine costs (Articles 32 and 33 of the Telecommunications Law and Annexure I of Licenses).

### 3.2 Legal Basis

The legal basis for the RAS can be found in various parts of the ARF as follows. These mostly apply to DSPs

#### **Dominance Designation**

On 31 October 2011, QTel was issued Notice and Orders<sup>3</sup> designating it as a DSP in retail and wholesale Relevant Markets in the telecommunications sector in Qatar. The implications and

<sup>3</sup> ICTRA 2011/10/31

operation of the designation Notice and Orders are that QTel will be subject to specific provisions, obligations and remedies in the ARF that apply to DSPs. QTel may also be made subject to additional ex ante obligations and remedies, if required.

#### **Telecommunications Law**

Article 18 (8) of the Telecommunications Law cites the rights, obligations and terms of interconnection and access, which are available to each licensed service provider including the following:

- "....Each licensed service provider shall have the rights and obligations regarding interconnection and access as follows:
- 8. any obligations or requests to a dominant service provider regarding **interconnection and access** as specified by the General Secretariat and which relate to its charges or **calculation of costs** or the **requirements of accounting separation** pursuant to the rules of article (24), (25) and (33) of this Law.

The RAS is an obligation imposed on QTel as a DSP that relates to its charges, calculation of costs and requirements of accounting separation in due course.

Article 24 provides that a DSP must provide interconnection and access to all service providers on the same terms and quality as it provides to itself or other affiliates. The RAS process enables the identification of costs that lead to ascertaining such equivalence.

Article 25 provides that the RAS itself is a direction and instruction in respect of the rights and obligations of DSPs regarding interconnection and access charges or relating to calculation of costs or accounting separation.

Other provisions in the law empower ictQATAR to undertake functions and duties to ensure interconnection and access agreements meet legal requirements (Article 19(4)), and to determine any additional obligations on DSPs regarding interconnection and access (Article 19 (6)).

The RAS is an essential part of identifying the cost of efficient service provision for the purpose of ensuring the tariffs of DSPs do not contain any excessive charges (Article 29).

Article 32 enables ictQATAR to require a cost study such as that to be carried out as part of the RAS, and Article 33 requires a DSP to adopt the RAS and any other accounting or business practices as a means to prevent anti-competitive conduct.

Article 62 enables ictQATAR to obtain from a service provider the information it needs to exercise its regulatory powers including ensuring that DSPs comply with their license obligations and meet the legal requirements of the Telecommunications Law.

#### **Executive By-Law**

Article 49(1) of the By-Law requires DSPs to meet any requirements relating to interconnection or access charges.

Article 50(1) of the By-Law requires DSPs to take direction from ictQATAR to implement specific charges or change such charges as determined by ictQATAR. Article 50 (2) requires access charges of a DSP to be cost-based and in accordance with rules or standards determined by ictQATAR. Article 50(3) requires a DSP to comply with any orders applicable to any pricing, costing and cost separation requirements as prescribed by ictQATAR.

Article 59 of the By-Law says that if ictQATAR requires a DSP to prepare or participate in the development of a cost study and the DSP shall comply. Such a cost study involves ictQATAR deciding on cost categories, form, approach, procedures and timing for the cost study and its implementation (Article 59). The DSP can then be required to adopt identified cost accounting practices to facilitate the cost study or to achieve any other regulatory purpose including the separation of accounts (Article 59).

#### **QTel's Individual Licenses**

On 7 October 2007, QTel was granted and issued two telecommunications licenses to provide public mobile and fixed telecommunications networks and services (License for the provision of Public Mobile Telecommunication Networks and Service ICTRA 08/07A and License for the provision of Public Fixed Telecommunication Networks and Service ICTRA 08/07B).

QTel is required under these licenses to comply with the terms and conditions of the licenses and the ARF (Clauses 4 and 14.1). It is also required under Sub-clause 14.2 to take all reasonable and practicable steps and measures necessary to adapt its business practices and processes to facilitate the introduction and development of competition as directed by ictQATAR. The development of, and the adoption of the RAS into its processes, are part of this process.

Clause 11 of the Licenses places specific obligations on Licensees to provide facilities and services to wholesale customers in accordance with pricing, interconnection and access prescribed by the ARF. The RAS exercise is part of enabling the Licensee to fulfill this license requirement.

Sub-clause 2.1 of Annexure F of the Licenses states that an interconnection or access agreement will contain interconnection or access prices and any additional cost components of the Licensee or the requesting licensee. Such costs, and prices based on costs, will become apparent during the RAS process and will enable the Licensee and any requesting licensee to enter into agreements based on efficient cost pricing and reduce the instance of disputes over this.

Sub-clause 1.1 of Annexure I of the Licenses clearly states that when a DSP is ordered by ictQATAR to prepare or otherwise participate in a cost study, it will comply. Sub-clause 1.2 of Annexure I orders the compliance by a DSP with an ictQATAR direction to retain an independent auditor. Sub-clause 1.3 of Annexure I orders and directs the same compliance regarding the adoption and implementation of accounting procedures, and sub-clause 1.4 orders and directs the same compliance regarding accounting separation requirements.

These Instructions to QTel direct QTel to comply with the requirements outlined in these Instructions and in the ARF, including the directions in Clause 1 of Annexure I outlined above concerning the RAS.

Clause 3 of Annexure I lists specific conduct by a DSP that is prohibited. The RAS exercise is expected to produce transparent costing and accounting information that will support business activities and processes that do not involve such prohibited conduct or the risk of such conduct.

#### **Ancillary Provisions concerning the RAS**

The ARF mentions further provisions that may be linked to the RAS including Number Portability<sup>4</sup> and Universal Service<sup>5</sup>.

These and other detailed analysis may be specified by ictQATAR in the future. Specific Instructions may be issued to enhance the RAS to assist with such investigations.

<sup>&</sup>lt;sup>4</sup> Q1M license and Q2M license; Annexure J: The Licensee shall ensure that any charges that it imposes for the provision of Mobile Number Portability are reasonable and cost-oriented.

<sup>&</sup>lt;sup>5</sup> Telecommunications Law, Articles 37 to 39: The Board after the approval of the universal service policy may establish a fund to be called "Universal Service Fund" to **subsidize the costs** resulting from the provision of the universal service.

### 4 The Regulatory Accounting System ("RAS")

### 4.1 Guiding principles

This Chapter sets out the tasks and applicable guiding principles which ictQATAR requires QTel to apply and implement as part of the RAS. These principles shall ensure the primary aims are met, making the RAS fit for purpose. These aims include *inter alia*, but are not limited to, the following:

- The provision of cost information to inform ictQATAR on the costs of retail and wholesale services and provide insights to assist with price approvals and price setting;
- The provision of revenue and cost information to enable ictQATAR to identify margins and so assist in the determination if services are making reasonable profits:
- The provision of cost information to assist with the setting of prices for new services;
- The provision of cost and revenue information to identify any market distortions;
- The assurance that the business is not acting in any anti-competitive manner;
- To provide inputs to both ex ante and ex post regulatory remedies;
- To provide inputs in regulatory proceedings and dispute settlements.

The RAS<sup>6</sup> contains a set of systems, processes, rules and procedures which, inter alia, enables QTel to establish a record keeping regime necessary to meet its regulatory obligations and which keeps track of and reports on revenues, costs, assets and capital employed.

According to the ARF, and to international best practice, regulatory financial information must be relevant, reliable, comparable, verifiable, transparent and comprehensive. ictQATAR, therefore, requires the following standards in respect of data supplied for the RAS to apply:

#### Relevant

Information is relevant if it has the ability to influence economic decisions, and is provided in time to influence those decisions. The qualitative characteristic of relevance is applied as a selection criterion at all stages of the RAS process.

#### Reliable

There are a number of criteria that can be applied to test if information is reliable, such as whether:

- It represents faithfully what it purports to represent;
- It is free from deliberate or systematic bias;
- It is free from material error and free of arbitrary elements;
- It is complete (subject to materiality tests);
- Its basis of preparation is carried out in an objective (fair) way;
- It has a degree of caution (i.e. prudence) applied in exercising judgement and making the necessary estimates.

#### Comparable

The information contained in a financial statement is only useful if it can be compared with similar information for other reporting periods in order to identify trends and differences. This aspect is particularly valuable where comparable information is used to assess the impact of competition or establish cost trends for price control purposes. Comparability implies consistency over time in the way in which a DSP prepares and reports regulatory accounting information.

#### Verifiable

Information needs to be auditable. This usually means, that a complete "audit trail" must exist, which allows the regulatory accounting information to be traced and reconciled between (both to and from) the source data and the regulatory final financial reports of the DSP. The audit trail should set out sufficient evidence for a reviewer to demonstrate the reliability of the RAS. This also implies that the auditor has full access to any data, information or documents used in the RAS.

<sup>&</sup>lt;sup>6</sup> The Regulatory Accounting System is sometimes referred to as regulatory **cost accounting system** or **cost model**. As revenues are explicitly in scope the more generic term is used.

#### Transparent and comprehensive

Information needs to be understandable for the recipient. QTel has to ensure that any data, information or document used in the RAS is prepared and documented to a standard that allows a suitably informed reader to gain a clear understanding of that information etc.

All information needs to be conveyed to ictQATAR in a standard electronic format, which can be processed by ictQATAR<sup>7</sup>. Where information is provided in spreadsheet format, links and all formulae need to be visible and workable. This will allow ictQATAR to perform its own analysis of the data contained in the RAS.

Transparency also requires that ictQATAR has an electronic copy of the RAS system, with all documentation and user guides. ictQATAR may agree to alternatives, subject to meeting the requirement that all key information and calculation stages can be verified and investigated by ictQATAR.

All information conveyed to ictQATAR shall be in English to enable the involvement of a wide range of staff and international experts.

Question 3	Are there comments or additional requirements on the overall guiding principles?
Question 4	Do you agree that ictQATAR should have full access to the RAS and how can this be
	ensured?

#### 4.2 Elements of the RAS

QTel's RAS shall include, inter alia, the following elements:

#### **Description of the RAS**

The description of the RAS "framework", containing, inter alia the applicable standards like cost base, cost standard and how they are set in place. This shall also include details on the processing stages and the data used in the RAS to carry out these processes. All values in the RAS must be documented and be available.

#### **Cost Model itself**

The (electronic) framework for allocating costs and revenues. This shall include operating and user guides. Subject to agreement by ictQATAR alternative arrangements to allow ictQATAR to access the model or to investigate the system and its data, may be agreed to.

#### **Separated Financial Statements (SFS)**

Statements are needed for QTel's regulatory reporting units.

Statements are required for the products and services within these units.

Statements shall show cost transferrals between the units and shall show details of the types of costs within the services

#### Audit and statement of compliance

Executed by an independent auditor to testify the compliancy with the rules of the ARF and the RAS.

The detailed deliverables in relation to each of the above elements of the RAS are set out in section 4.10.

#### 4.3 Extent of the RAS

The RAS itself needs to cover the **entire** operations of the Qtel group. The coverage of all geographic markets and service categories<sup>8</sup> and products is a prerequisite to ensure the coherence of data, to

<sup>&</sup>lt;sup>7</sup> e.g. figures must be conveyed in .xls (including formulas and links) and not in .pdf.

<sup>&</sup>lt;sup>8</sup> The Licenses in Annexure I, 1.3 use the term "service categories". For the extent of the RAS service categories shall be used for groups of products and specific products as appropriate.

avoid double counting and to detect possible anti-competitive actions like unreasonable cross-subsidization. How the (cost and revenues) of the local operations QTel Qatar Q.S.C will be separated from e.g. Qtel Group is described in the following sections.

For the purposes of RAS QTel's operations need to be disaggregated into Regulatory Reporting Units (**RRU**), which are aggregation units for the cost model and the separated financial statements. This is illustrated in Figure 2 below.

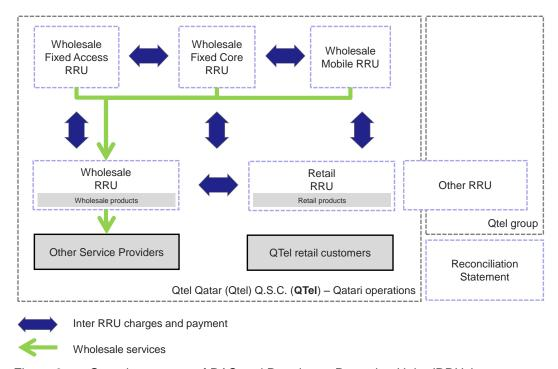


Figure 2 Generic structure of RAS and Regulatory Reporting Units (RRUs)

The RAS shall employ a structure of RRUs, which distinguishes the domestic operations between the wholesale (also sometimes termed "network" RRUs) and the retail RRU. International operations and other activities that are not relevant to domestic telecom-related services can be grouped in to the "Other" RRU.

A reconciliation statement is included to ensure the accounts in all of the RRUs and the full statutory accounts can be correctly compared.

All transfer charges between units and charges to/from external services providers shall be shown in a transparent manner<sup>9</sup>.

Question 5	Do you agree that a wholesale unit is required? If not how should inter-operator costs
Question 6	be reported on? Are there changes required to the RRUs? What are the changes and why are they required?

Set out below is a brief description of each of the RRUs.

<sup>&</sup>lt;sup>9</sup> For the avoidance of doubt, international ("overseas") operations in this context refers to other operating companies who provide services to customers outside Qatar. The result of these operators, to the extent that they appear in the financial statements of Qatar Telecom (Qtel) Q.S.C. must be separated from the results of QTel's domestic operations within Qatar. QTel's domestic operations include the provision of international services such as IDD, leased lines etc. These services will be included in their relevant RRU (e.g. Retail and Wholesale).

#### 4.3.1 Wholesale Fixed Network Access RRU

This RRU provides connections from customers to the Core Network. The accounts for this RRU include the costs and capital employed associated with providing and maintaining these connections. For Accounting Separation, this RRU includes all the customer-dedicated components of the network including, for example, the copper and access ducts. The investments in access fibre and fixed wireless access networks are also included.

The revenues of this RRU will derive from the sale (i.e. transfer) of wholesale services to the Wholesale RRU (and hence to other service providers) and from transfer charges to other RRUs. The costs of this RRU will be the Fully Allocated Costs (**FAC**) of the Fixed Access network.

The network components in this RRU, that deliver the access services include *inter alia*, but not limited to:

- Copper local loops, including the duct and operational costs;
- Fibre local loops, including the duct and operational costs;
- Subscriber-related costs those that are not related to traffic volumes but are related to the customer. This includes customer related electronic systems;
- Indirect costs that contribute to the total operational costs. This requirement must also be met by all other RRUs.

These components deliver the wholesale and retail access services such as PSTN lines, ISDN lines and leased lines. The network component costs shall be reported on in detailed statements that supplement the main SFS for the RRU (as identified in the pro forma SFS, see Annex VI). This requirement must be met for all RRUs.

The definition of the products (service categories) and their mapping to this and other RRUs shall be developed by QTel and submitted to ictQATAR for approval in updated pro forma accounting reports or in RAS definition documents.

#### 4.3.2 Wholesale Fixed Network Core RRU

This RRU provides a range of services internally and externally in order to allow the customer of one operator to communicate with customers of the same or another operator, or to access services provided by another operator. These services include the switching and conveyance of calls.

The Wholesale Fixed Core Network comprises of, but is not limited to:

- The PSTN network with its remote concentrators, local and tandem exchanges;
- International Gateway and other facilities necessary for the handling of international calls;
- Various data networks and transmission systems;
- The necessary operational support and business support systems (OSS/BSS) and staff.

The revenues of this RRU derive from the sale (transfer) of wholesale services to the Wholesale RRU (and hence to other service providers) and transfer charges to other RRUs. The costs of this RRU are the FAC of the Fixed Core Network.

#### 4.3.3 Wholesale Mobile Network RRU

This RRU comprises all wholesale network components of the mobile network. This includes, but is not limited to: sites, masts; mobile switches; transmission; fibers; ducts and ancillary infrastructure such as network management systems.

The revenues of this RRU derive from the sale (i.e. transfer) of wholesale services to the Wholesale RRU (and hence to other service providers) and transfer charges to other RRUs. These services include mobile to mobile calls, messages and data services.

The costs of this RRU are the FAC of the Mobile Network.

#### 4.3.4 Retail RRU

This RRU provides the final services sold to and consumed by customers in Qatar. The Retail RRU includes all of the fixed, mobile, data and other services. The full list of retail services includes all services provided by QTel to its customers, not only services listed in the Licenses, such as the sale of Customer Premises Equipment (**CPE**) and value added service for businesses. Such services should not be considered part of the "Other RRU," as they are considered part of the Qatari retail telecoms business.

Retail specific costs include: the costs of sale: customer care; marketing; payments to sales outlets; and billing costs that are incurred to deliver the retail products.

Revenues shall be reported under key categories such as connections, rentals and calls. These services shall be grouped to identify service types, based on the nature of the retail customer's bill, such as:

- Mobile;
- Fixed traffic:
- Fixed Access;
- Leased lines:
- Subscriptions;
- CPEs;
- ...

The products shall also be grouped by the Relevant Markets, as defined in the Market Definition and Dominance Designation.

The revenues of this RRU will derive from the sale of services to QTel's retail customers.

The costs of this RRU will be the FAC of the Retail Unit which will include: the transfer charged network costs from other RRUs; out-payments for wholesale services to other service providers needed to complete the service; and the RRU's own retail costs of sale.

#### 4.3.5 Wholesale RRU

This RRU enables the clear division between services provided to other SPs and retail customers.

The Wholesale RRU provides the wholesale sales and purchase functions to other service providers. This RRU takes the wholesale services from the network units (access, core and mobile) and provides these to other service providers. Additional costs such as wholesale capacity planning and wholesale billing services are provided by the RRU.

The unit buys wholesale services such as call termination in another network in Qatar or calls that terminate in another country. These are obtained from other service providers (incurring "outpayments" – the fees to other providers) and these are transferred to the other business units. The transferred cost includes the specific cost of the wholesale RRU, as well as the outpayments.

The revenues are from the sale of wholesale services (such as call termination in QTel) to other service providers and transfer charges made to the Retail RRU.

This unit is included to ensure transparency of the additional wholesale-service specific costs that are not part of the wholesale network RRUs. It also enables wholesale markets to be clearly identified in line with the Market and Dominance definitions.

#### 4.3.6 Other RRU

This RRU enables business costs to be identified and collected, which are not subject to detailed regulatory supervision. The Other RRU ensures transparency of the rest of the business's costs.

This RRU enables services (national or overseas) to be collated in a transparent manner, even though their data need not be broken down to the detailed cost or revenue components required in other RRUs. It also ensures clear reconciliation to audited statutory financial statements, when combined with the reconciliation unit (described below) by ensuring services and business operations are defined in this Other RRU, whilst accounting adjustments are identified in the Reconciling.

The Other RRU collects all services that are not relevant to the other units. These may include:

- Overseas investments;
- Other non-telecoms ventures in Qatar or elsewhere (this may include property investments, or overseas businesses):
- Investment income.

The ictQATAR may amend the definitions of the items in "Other," on an as-needed basis. "Residual" business unit is an alternative name that emphasizes the nature of the unit to collect the rest of the business activities that are not in the other RRUs.

### 4.3.7 Reconciliation Statement

The Cost Model is focused on QTel's (the Qatari) operations. Some operations of QTel group include items that do not pertain to operations in Qatar. These business activities will normally be included in the Other RRU.

However there may be specific accounts that are part of the statutory accounts cannot be conveniently and clearly reported on in the Other RRU. This may include for example: interest payments, taxes or one off redundancy payments and other accounts that are excluded from the RAS reports.

As a result there must be a Reconciliation Statement (which is not technically a RRU) showing the accounting and other cost or revenue adjustments that are required in order to only include QTel's relevant operations in the RAS. The relevant operations are the important national services in the main RRUs with the less relevant and international group activities in the Other RRU." The sum of all the items in the RRUs, including the Other RRU, plus the items in Reconciliation Statement should equal the values in the statutory accounts.

The Reconciliation Statement becomes additionally important to identify the adjustments to asset and operational costs under CESP reporting as these adjustments mean that the sum of the total final product's costs will not be the same as the accounting costs fed in from the statutory accounts. Such efficiency-adjusted-costs are not part of the Other RRU.

All reconciling items and adjustments must be clearly defined.

#### 4.4 Cost base

IctQATAR requires the preparation of the RAS according to the cost bases (i) Historic Cost Accounting (**HCA**) and, in future, (ii) Cost of Efficient Service Provision (**CESP**).

### 4.4.1 Historic Cost Accounting

The statutory accounts and the disaggregated figures of the audited financial statement of the DSP, as prepared in accordance with international financial reporting standards and signed by an independent auditor, are the basis for HCA. Therefore, reconciliation with the audited annual financial statement is both possible and necessary.

The starting part for the separated accounts prepared on a HCA basis will be QTel's actual performance as presented in its statutory accounts. This performance is then separated between the different reporting units.

The main assumptions underpinning HCA in the context of RAS are:

- Gross Book Values (GBV) are presented on the basis of the historic cost of the purchased assets.
- Net Book Values (NBV) are presented as the difference between GBV and accumulated depreciation for all the assets currently in place.
- Annual depreciation is on a straight-line basis.

Given that the starting point for reporting under a HCA basis is QTel's actual network, operations and associated costs, it is necessary for ictQATAR to develop an understanding the main components of QTel's network and operations. The detailed deliverables in section 4.10 set out the information requirements that will provide ictQATAR with such an understanding.

#### 4.4.2 Cost of Efficient Service Provision

The Telecommunications Law prescribes clearly, that the tariffs for telecommunications services provided by a DSP must be based on the cost of efficient service provisioning (**CESP**). <sup>10</sup>

The CESP determination process takes account of such factors as an efficient operator, modern equivalent assets and various efficiency standards.

The underlying rationale is that only costs incurred by an efficient operator, operating in a competitive environment, are used for tariff calculations. This approach therefore simulates a competitive environment and hence tariffs in a competitive market are calculated.

Theory suggests and experience shows that tariffs in a competitive environment are significantly lower than in a monopolistic market. As the DSP's competitors will require the use of certain key wholesale inputs in order to launch their own services, this CESP cost base: will give the DSP a fair return if it introduces efficiency changes; it will not unduly burden other service providers; and will generally give the right "build or buy" incentive. Other service providers will build networks only if it is more efficient and can produce the same service for a lower cost. Therefore CESP encourages efficient investment decisions, which is beneficial for consumers.

The first adjustment under CESP is in the asset values, to ensure they are reflecting those of an efficient (modern) business. The valuation of asset inputs follows the modern equivalent asset (**MEA**) concept. Assets are valued using the cost of replacement with the MEA. The MEA is the lowest cost asset, which serves the same function as the asset being valued. It will generally incorporate the latest available and proven technology, and is the asset which a new entrant might be expected to employ. In a world in which technology is changing rapidly it is quite likely that, for some assets, the MEA will differ from the asset that an incumbent currently has in place. (Examples include copper versus fibre cables; wired versus wireless technologies for local access; PDH transmission technology versus SDH technology; IP versus switched technologies for voice traffic; ...). This methodology is termed current cost accounting (**CCA**).

This re-valuation can be considered in typically two stages:

- **Revaluation adjustments** of the assets using the MEA. This can replace the assets with equivalent equipment as would be bought today. This is the central aspect of CCA.
- Adjustment of the number of assets and/or the configuration of these assets to reflect an
  efficient business structure (efficiency adjustments).

The effect of the CCA changes ensures the capital employed reflects the prices paid today for the equipment. HCA values may over or under-estimate the real values, as seen today. It is these prices paid today that an efficient (new) operator would incur. CCA also ensures the depreciation values reflect the future costs that must be met to replace the asset. This mirrors the costs that a new efficient business would in theory incur if it built the same network today.

There are two primary forms of CCA – Operational Capital Maintenance (**OCM**) and Financial Capital Maintenance (**FCM**). These are described in standard accounting literature. ictQATAR would require

<sup>&</sup>lt;sup>10</sup> Telecommunications Law, Article 29

FCM to be used, unless there are clear reasons given why this is not possible and does not cause any negative effects on competition.

CCA may be implemented using the same FAC HCA structure used in cost base 1 to deliver CCA FAC results, without the additional *business efficiency* changes. These additional efficiency changes include the following adjustments.

**Spare capacity** adjustments. The efficient spare capacity is required in the foreseeable future, as technically and/or economically warranted capacity and can be objectively justified in operational or economic terms. This includes unavoidable capacity because of equipment modularity or additional systems necessary to satisfy reasonable levels of current and foreseeable peak demands. The related costs should be taken into account in the cost calculation. **Excess** capacity however is not sensibly needed in the foreseeable future as it provides no operational or direct economic benefit. Examples include vacant accommodation or network resilience that is in excess of normal engineering parameters). A prudent operator would not have built this capacity and, therefore, these costs will not be considered and must be removed from the CESP basis. Unnecessary costs due to superior quality ('gold-plating') shall also not be taken into account and should be removed in the adjustment.

The MEA efficiency concept focuses not only on assets. Operational and maintenance costs must also be re-evaluated. If, for example, the operator uses analogue switches (with high maintenance costs) the assets of these switches should be valued using the cost of replacement with the MEA (digital or softswitch). The maintenance costs must also be reduced to the cost of maintaining the modern equipment. In the context of human resources, only personnel that are relevant for the service provided by the operator using efficient asset structures are considered. So, only the relevant costs of efficient business processes are taken into account.

CESP is a theoretical concept, simulating a competitive market. The efficiency assumptions are not based on an existing operator who would typically strive for efficiency during the course of its normal business (workable efficiency), but on a theoretically efficient operator's efficiency (theoretic efficiency). Therefore an analysis of the technologies and processes has to be conducted.

CESP adjustments may be carried out to one or all business areas, as required by ictQATAR. The changes are relevant to the provision of wholesale services, so CESP changes are not planned for the retail business.

The underlying efficiency considerations and adjustments must be clearly described by the DSP and will be scrutinized by ictQATAR. ictQATAR may direct the DSP to implement certain efficiency considerations.

The exact timing for implementing CESP will be determined by ictQATAR. ictQATAR is aware that the development of reporting based on CESP is an iterative process and that the establishment of the full efficiency gains could require some re-modeling over time.

CESP reconciliations must separately identify:

- Adjustments due to asset revaluations (CCA). These impact the asset base reported on in the RAS:
- Efficiency adjustment that alter the operational costs. These adjustments alter the RAS costs so that the final costs will not directly reconcile with the statutory accounts. These efficiency changes shall be identified and reported on.

Section 4.10 sets out the detailed deliverables on an annual basis. However, given that the timing and exact nature of reporting on a CESP basis is yet to be determined, the annual deliverables only contain generic details in relation to CESP.

Question 7	Please indicate if there are reasons for not using FCM as part of the CCA/CESP cost
	base.
Question 8	What are the features and timeframes for CESP reporting, if this is required?

### 4.5 Cost standard

The cost bases (HCA, CCA, CCA plus full CESP) need to be combined with a costing standard (e.g. FAC or Long Run Incremental Cost (**LRIC**) to allocate costs and revenues to products. LRIC is explained below after a short explanation of the FAC approach and the different cost types that must be allocated.

#### 4.5.1 FAC

The FAC<sup>11</sup> approach allocates all relevant costs and revenues incurred by the DSP to its products. FAC is used for the costs bases HCA and CESP. This is illustrated in the following Figure 3:

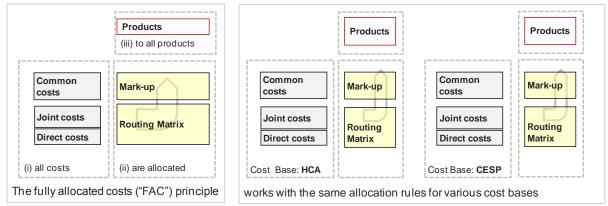


Figure 3 Allocating costs (and revenues) with the cost standard FAC

### 4.5.2 Cost Types

The following table defines the primary cost types and the typical allocation methods required.

Cost Type	Characteristic	Allocation
Direct Cost	This cost can be directly attributed to products.  E.g. a SMSC is allocated to SMS services	Direct
Joint Cost	These occur where an input produces two or more separable outputs in fixed proportions irrespective of volume.	Routing Factors
Common Cost	Certain types of indirectly attributable costs are "common' to a number of activities. The cost of these inputs are necessary to produce one or more services, which cannot be directly assigned to specific services	Cost causal allocations such as ABC or suitable proxies, where possible.
Indirect operational costs	This cost relates to supporting services and items that are indirectly related to the network and services. Example: IT support. The cost is similar to a joint cost as it supports several outputs, but there are clear cost drivers and the output is usually a direct operational cost center. Therefore IT support supplies activities that support the network operational staff	Cost causal basis such as Activity Based Costing or proxy allocations that have a close to cost- causal basis, to direct cost elements
Direct operational	This cost relates directly to the production	Cost causal basis such as
costs	of services or the operation of network	Activity Based Costing

<sup>&</sup>lt;sup>11</sup> Also referred as fully distributed costs (**FDC**)

Cost Type	Characteristic	Allocation
	components. Example: network operational	
	staff or sales staff. This is a type of direct	
	cost, but does not have the one to one link	
	to products as the SMSC example	

Figure 4 Cost Types and their allocation

FAC allocates all costs. This includes costs that are not directly related to the products (joint and common costs). These joint and common costs pertain to many products, but must be included in a FAC system in the final products' costs.

One type of common cost is the "business sustaining" cost which includes costs that are relevant to the entire business<sup>12</sup>, but do not have a strong cost driver. Such costs are also sometimes referred to as "un-attributable" costs, but they have to still be recovered and must be reported on in a FAC system. Examples may include: annual audit costs, or chairman's office costs or a license to operate. These relate to the entire business and do not have a clear cost driver that relates to other parts of the business and services in the same way as the examples given in Figure 4 above.

The Figure 3 above shows such common costs included as a "mark-up" that enables these costs to be assigned to the final products as an additional cost. ictQATAR will review and specify the mark-up approach depending on the size and nature of the cost. There are two primary options:

- The costs may be allocated to services using cost, revenues or other allocation bases. Specific mark-up values may be defined. Equal proportional mark-ups (EPMU) is one example mark-up where the costs are allocated in proportion to the directly allocated costs;
- The common costs may be allocated to cost centers and other cost pools in the RAS, based on drivers such as: the costs already within the centers or annual investment levels. The costs are then further allocated using the robust cost allocations through the rest of the RAS. This is an "absorbed cost" approach.

Both methods result in the common costs included in the final services.

ictQATAR will approve and adjust the recovery method as needed. The absorbed cost approach is acceptable but the business sustaining costs must be identified in the final products' reports (see the pro forma SFS).

The approaches described above produce HCA-FAC or CESP-FAC reports.

### 4.5.3 Incremental Costing

Often an Incremental Cost (IC) standard is employed. The IC cost standard distinguishes between larger cost output units, the so-called  $Increments^{13}$ . These identify the cost change (i.e. the variable costs) due to the volume increases: in a service; in a range of services; or caused by another input factor such as the provision of service coverage to an area. The latter defines the increment caused by providing a basic coverage of services that is clearly separate from the increment due to an additional change (or increment) in traffic.

Using this cost basis, both the Stand Alone Cost (SAC) and the Incremental Cost (IC) of the various Increments can be calculated. The following Figure 5 gives an example of the IC and the SAC of a given increment A.

<sup>&</sup>lt;sup>12</sup> There can be similar un-attributable/business sustaining common costs that are relate just to a sub-unit such as "all of mobile" that are not directly related to the individual mobile services and have cost-drivers that limited cost causality

13 These increments are

<sup>-</sup> typically in the fixed network: the core and the access network with the related products/services

<sup>-</sup> typically in the mobile network: the coverage and the capacity network

<sup>-</sup> also defined (groups) of products/services

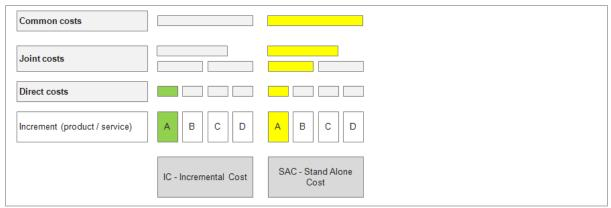


Figure 5 Incremental Cost ("IC") versus Stand Alone Cost ("SAC")

For a given increment, the SAC can be used to define a price ceiling, whereas the IC gives a price floor. If priced below the IC, the costs for producing service A are not recovered and other services would need to bear the cost, if the total business is to remain profitable. If priced above the SAC, all costs that are even partly related to the product are exceeded and this this may indicate excessive prices.

Article 43(6) of the Telecommunications Law states that it is an abuse of dominance to supply competitive telecommunications services at prices below long run incremental costs or any other cost standard specified by the ictQATAR.14

IC cost information can be important, but the implementation of an incremental cost standard is complex. For the initial stages of the RAS, ictQATAR deems the cost standard FAC, as sufficient and does not require the application of an incremental cost standard at this stage. FAC can allocate costs according to the cost bases (i) HCA, or (ii) CESP.

If the cost standard FAC proves to be insufficient to achieve regulatory objectives including compliance with the ARF, ictQATAR may oblige QTel to implement an IC or another suitable cost standard.

Question 9 Is there a need for incremental costing and where would this be applied? If an IC approach is required Question 10 a) how should it be implemented? b) which increments should be defined? c) what would be advantage?

#### 4.6 Cost and revenue allocation

### 4.6.1 Allocation principles and transfer charges

Under the FAC standard, all costs and revenues are allocated to specific products. The guiding principles of cost allocation according to international best practice and required by ictQATAR are:

#### Causality

Costs or revenues are allocated to the products that "cause" them to arise. This requires the implementation of appropriate cost and revenue allocation methodologies<sup>15</sup>.

This supports the causality principle, requiring allocations to reflect causality using an objective (e.g. determined in an unbiased manner) driver. This also ensures that an audit is

C.f. Licenses, Annexure I, 3.6
 e.g. the use of a documented Activity Based Costing (ABC) to ensure robust cost-causal allocations are employed

possible.

#### One time allocation

There should be no double counting or undocumented exclusion of cost or revenue items. This is demonstrated by reconciling the separated accounts to the statutory accounts.

#### **Transparency**

The descriptions of the allocation methods should provide sufficient information such that a suitably informed reader can easily gain a clear understanding of the structure, the methodologies and drivers applied. The RAS has to include all the relevant material, so that the results can be fully analyzed by ictQATAR.

#### **Consistency of treatment**

The structures, methodologies and drivers should be consistent from one period to the next. Deviations from a chosen structure or methodology need to be documented and justified.

A system of Transfer Charges needs to be clearly identified in sufficient detail to allow ictQATAR to assess whether there are any potential issues in relation to QTel's non-discrimination obligations, e.g. between its own retail unit and other SPs. The internal transfer charging system will ensure that the total transfer charges between the RRUs will be clearly identified and reconciled between retail and wholesale RRUs. This system will make explicit the total charges between the different RRUs such as, for example, from the wholesale core network RRU to the retail RRU.

The RAS provides the clarity on Transfer Charges. This will help *inter alia* to identify cases of non-discrimination.

Transfer charges must be calculated to ensure transparency between wholesale and retail activities and external operators. These transfer charges shall be based on the costs of the services consumed (transferred) by the other RRU. The transferal amount is the cost of the service as determined in the RAS.

There is no requirement to develop a transfer tariff system whereby tariffs transferred between RRUs are on an equivalent basis to the tariffs charged to external parties. ictQATAR may modify this requirement in a detailed direction to QTel.

In respect of this direction, transfer charges are an instrument to provide transparency whereby the costs of one RRU are notionally transferred to another RRU. The transfer charge is recorded as revenue in the accounts of the RRU that is supplying the service and as cost in the accounts of the RRU that is purchasing the service.

Transferal charges shall clarify both the total costs (and revenues) and the individual service's costs. The total cost of a transferred service includes a cost of capital (see Section 4.7)

Question 11 Do you agree with the cost transferral approach? Alternatively, if cost transferrals are to be based on for example the wholesale rates paid by other service providers then how should internal transfers such on an on-net call be defined, as these services are not available externally?

### 4.6.2 Cost allocation hierarchy

The cost allocation hierarchy gives the structure of the allocation of costs (and revenues) to products according to QTel's existing FAC/HCA model.

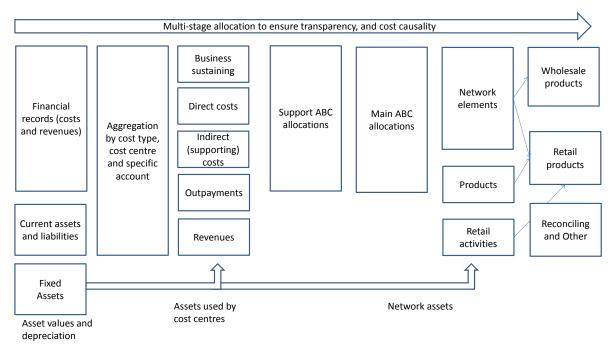


Figure 6 Cost allocation hierarchy –minimum requirements (illustrative)

The above hierarchy is consistent with an Activity Based Costing (**ABC**<sup>16</sup>) system which follows a multi-layer approach to cost allocation. Under such an approach costs are allocated progressively to network elements and retail activities through a number of allocation layers. The costs of network elements and retail activities are then allocated to wholesale and then to retail products. The network elements provide the wholesale "costs of production" – the network products that are transferred from the network wholesale RRUs to the Retail and Wholesale RRUs.

The hierarchy shown above only reflects the minimum expected cost allocation stages to ensure robust, transparent allocations that reflect cost causality. The products' outputs from the cost model will be used in conjunction with revenue data and the RRU structure in order to generate the Separated Financial Statements.

The network elements identify the main wholesale components and therefore the Wholesale RRU that the cost resides in. The assignment of the network element's costs to the different RRUs must be made transparent.

The cost information in the Separated Accounts (derived from the general ledger and asset register inputs to the RAS) must be disaggregated in the SFS reports to ensure cost transparency. At a minimum this must separately identify:

- Capital costs (asset values and depreciation);
- Operational costs (salaries etc.);
- Overheads (rentals, power);
- Outpayments (interconnection costs);
- Cost of sales retail and related costs;
- Working capital (current assets and liabilities);
- Business sustaining costs.

RAS Instructions

ABC is a management accounting approach that allows **causal** relations to be established between costs and products. ABC views the products as a series of activities, each of which consumes resources and therefore generates costs. This methodology, based on cost drivers allocates costs through the activities performed and establishes a clear cause-and-effect relationship between activities, their associated costs and the resulting output.

ABC may introduce an intermediate stage of activities, enabling some costs - that would otherwise be allocated in a less direct way - to be attributed to the services that cause them to occur. This technique may therefore strengthen the causal link for certain types of indirect cost where alternative approaches may prove less robust.

The business sustaining costs are shown allocated as "absorbed costs" in the above figure. Only if directed by ictQATAR, such costs may be alternatively assigned to the final products using an ictQATAR-specified mark-up approach in line with the options defined in Section 4.5.2

The business sustaining costs will include salaries and overhead costs. This creates two forms of salary costs – those identified as business sustaining and other salary costs (without this identifier). This does not impact the allocations used in Figure 6, but the assignment of business sustaining as an identifier to some costs enables final regulatory reports to separate these costs.

ictQATAR appreciates that the costing method and structure shown above is robust and reflects international practice. With the introduction of Next Generation Networks (**NGNs**), where the mobile and fixed networks are more intimately integrated, the approach of identifying network components as being part of the relevant RRUs (access, fixed or mobile) is insufficient. NGNs use IP as a shared platform for many diverse services. An IP router is conceptually neither fixed nor mobile, but it supports both types of services. The approach to be used is proposed to be based on the following (subject to submission to ictQATAR and final approval):

- Network components that unequivocally related to a RRU are assigned to the RRU;
- Network partial products that use the components can then be defined in the cost model and these are assigned to the relevant RRU. A mobile to fixed total product is made up of a mobile outbound plus a fixed internal-to-business termination product. These two partial products each clearly relate to the relevant RRU, even if the same network IP platforms delivering these partial products are shared. The network element may be used by both the fixed and the mobile partial products.

This approach avoids the need for an additional "basic network" unit that transfers the IP costs to both the fixed and the mobile units which *then* defines the final services' reporting unit.

Next generation access (**NGA**) networks are being developed (fiber in the loop). The RAS must evolve to reflect the cost causality and provide the correct RRU reporting of products delivered using the NGA. The principles of cost causality of these Instructions also apply.

To meet the ARF requirements, ictQATAR will give detailed directions where required to ensure adequate reporting of tariff bundles and cost allocations where cost elements such as access fibers are common to several products.

This approach ensures cost transparency at the lowest practical level and avoids any assumptions on the relative costs of a product sold individually or in a bundle or on the split of fiber to the diverse services on that fiber. Such assumptions would be required if a basic service such as PSTN line rental were to be reported on only once as a final service: combining the alternative costs occurred when it is sold both individually and in a bundle. Such assumptions are not part of the RAS cost model (see: the earlier objectivity requirement). The product is therefore reported on twice: when sold individually and also when sold as a tariff bundle.

The delivery of the network components' costs and the wholesale transfer products' costs, plus the retail costs at the lowest practical level, together provide transparency of the relevant cost elements to ensure sufficient clarity of the NGN access costs.

Question 12	Do you agree with the absorbed cost approach for business sustaining type costs or
	should these be allocated using a mark-up regime?
Question 13	Do you agree with the principles for moving the RAS to cope with NGN and NGA
	costs? If there are other suggestions, please elaborate.
Question 14	Fibre in the loop is expected to become a major cost and major service providing
	platform. Are there other approaches to ensure adequate cost information is
	available?

### 4.7 Cost of Capital

Apart from including depreciation in the RAS, there is also a need to include a return on capital employed. This allows ictQATAR to assess the profitability of the different Regulatory Reporting Units taking into account the need to earn a return on capital investments. In line with international best

practice, a Cost of Capital (**CoC**) value is specified by ictQATAR to be included in the cost transfer calculations. The CoC shall be included in the SFS and all product or network costs reports, as a discrete item that can be separated from the operational costs (see pro forma SFS).

The calculation of the CoC, typically expressed as the Weighted Average Cost of Capital (WACC), is subject to a specific separate definition process.

### 4.8 Working Capital

Working Capital (**WC**) includes cash as a current asset and other short term assets and liabilities. The WC is low or even negative in some operators. In the absence of CESP, the WC must still be limited, as experience shows that cash levels can vary substantially and this distorts an assessment of the true/reasonable costs.

ictQATAR specifies that the working capital levels are maintained in the FAC HCA reports to a reasonable level. The actual net working capital value should be used subject to an upper limit of one month of the total average operating costs<sup>17</sup>. This is deemed a reasonable level.

Working capital levels above this should be allocated to the Other RRU or to Reconciling. High positive levels reflect large cash levels or current assets that can be used for other purposes – so are not relevant to Qatari product monitoring.

Question 15 Do you agree with the capping of WC and cash and is this a reasonable level?

### 4.9 Retail product costs and revenue allocations

FAC reporting requires costs (and revenues) to be allocated fully – to the final (market) products. Cost causality can be assured, to a high degree, for the network (wholesale products).

Retail products must also be reported on and information must be produced by the RAS to support ictQATAR's requirements for retail price approvals and to assist with price investigations. Retail cost of sales must be included in the final retail costs, along with the "cost of production" from the network wholesale RRUs.

Retail cost allocations should comply with cost causality where ever possible. Direct costs of sales shall be allocated to the product, or products that cause the cost.

Where costs are causally related to a range of services then these costs shall be allocated to a cost pool that is common those services. Common retail cost pools shall be defined to enable the products that relate to it, to be identified.

The common retail cost pools will include general promotions, marketing campaigns or billing that covers many call and message types. These form a robust set of general cost pools that have clear cost causation. A secondary stage is also required to enable a reasonable view of the final products' costs under a FAC approach. Proxy cost drivers may be employed, even if the cost relationship may be low. Revenues, volumes, subscriber numbers may be used. The approach used should be clear and documented. ictQATAR may revise the allocation basis, on an as needed basis.

Retail product reports shall allow ictQATAR to identify the common retail cost pools that do have robust costs assignments as well as the final FAC product costs, including the other less-robust allocations. Reports should allow retail costs (and revenues) to be grouped by ictQATAR to enable analysis of general service areas. This is in line with the approach described in more detail in section 4.10.2.2. These groupings will be defined by ictQATAR and they may reflect already-identified markets. The response to this consultation is not required to define such markets.

<sup>&</sup>lt;sup>17</sup> or 8.3%, where operating costs covers salaries and other operating expenses, excluding depreciation and outpayments to other operators

Telecom Markets have been formally defined. Clearly pricing investigations might consider mobile or fixed calls as separate areas and the profit and loss of each can be segregated. International calls might be a sub market for analysis.

Retail costs that relate to a tariff bundle that is sold should be assigned to the bundle and not be assigned to the services in each, unless there is a clear cost causation.

Revenues are expected to be allocated to products on a causal basis. Revenues that relate to a tariff bundle should be assigned to the bundle and not to the individual products within the bundle.

Question 16 Do you agree with the retail cost allocation method? ictQATAR is well aware of the limitations and the above approach is only an *indication* of a product's cost value and it cannot be taken as a definitive basis for evaluations and price controls. Price control precedures are not part of this Consultation.

### 4.10 Deliverables required on an annual basis

ictQATAR's requires the RAS to be delivered annually, with updates to reflect business changes and to include specific clarifications and requirements from ictQATAR that may be issued to enhance the general demands specified in these instructions.

QTel's deliverables on an annual basis will include:

- A description of the RAS (cf. section 4.10.1 below);
- The Cost Model itself (cf. section 4.10.2 below), with user guide, subject to points raised in Section 4.1. ictQATAR expects to have a copy of the model or else full access rights to it;
- An Accounting Manual that defines the full structure of the RAS, the reporting fields, the
  nature of allocations and processes, driver types etc. This should be submitted to
  ictQATAR for approval. This provides the formal definition of the model functions and so it
  is also the basis for the audit the RAS should function in accordance with this document,
  these Instructions and other directions that ictQATAR may submit;
- Pro forma (audit report scope and what the auditor will be signing off to, defined in advance) of the auditor's statement;
- Reports on:
  - Network element (component) costs broken down by cost type and showing the total and per-unit cost<sup>19</sup>
  - The cost (total and per unit) of the transferred products from the wholesale units to the retail unit. These are the "costs of production." The reports must also show the discrete cost types
  - Retail product costs (total and per unit) by cost type. These must show the costs of production separate to the retail cost of sales;
- Separated Financial Statements (SFS) (cf. section 4.10.3 below);
- Audit opinion and statement of compliance.

### 4.10.1 Description of the RAS

The DSP will provide detailed documentation of the RAS on an annual basis. The documentation will include details relating to the accounting policies followed, the valuation principles employed and the cost and revenue allocation principles that underpin the RAS.

Regarding the accounting policies, the documentation must detail the methodologies including:

- Accounting principles and policies including asset lives;
- Cost base;
- Cost standard;
- Efficiency adjustments (when reporting on a CESP basis).

Regarding the valuation methodologies, the documentation must describe the methods used to derive cost re-valuations (CCA). This is most relevant when reporting on a CESP basis.

<sup>&</sup>lt;sup>19</sup> Each final network element (after allocations) is used by products. The element has to have only one cost driver (subscribers, minutes, messages etc.). The per-unit cost provides inputs to inform with element based charging and to assess the RAS results.

The documentation must describe in detail the methods of attributing costs, revenues, assets and liabilities. This includes details on the way costs and revenues for services are accumulated such as a detailed description of the cost-allocation hierarchy including a description for each allocation step in the cost allocation hierarchy. The allocation principles must also set out the transfer charging methodologies.

The documentation must describe how costs are treated from their initial appearance in the QTel's accounting records to their final attribution to services. The attribution methodology must provide the linkage between the inputs from QTel's financial records and the RAS.

When reporting under a HCA basis, the starting point for the regulatory accounts will be QTel's actual performance in relation to its existing infrastructure (i.e. with no efficiency adjustments). Therefore, as part of its annual reporting, QTel is required to present its network facilities (i.e. the physical network systems) that were in place during the year, shown in an aggregated manner to enable the main service delivering components to be identified and related to the RAS costs. The RAS description therefore should include annexes that have network schematics to show the main network components and how they are used by the primary network and retail services.

#### 4.10.2 Cost model

QTel will provide the cost model to ictQATAR on an annual basis. The cost model includes:

- A comprehensive description of the IT system (the cost model), its capabilities and limitations:
- A comprehensive description of the modules in the cost model with the relevant assumptions;
- A user guide on how the system is used, operates and can be analyzed;
- The IT system (the cost model) itself in electronic form, enabling ictQATAR to perform its own analytical review procedures.

### 4.10.2.1 Model inputs and parameters

The model must also include model documentation setting out the key inputs and parameters that are used in the model, as well as a general description of the model. QTel will also provide comprehensive details and descriptions of its networks (e.g. fixed, mobile and data), supported by up to date network diagrams, including network nodes and their locations.

The documentation must include a comprehensive list of services and their definitions within each of the RRUs, and how these services map to the detailed breakdown of revenue that is required as part of the financial statements of the Retail RRU.

With respect to Input values, the documentation must be comprehensive, including the source, method and date of collection and an indication whether the input is up to date.

The model inputs must be transparent and unequivocal. Inputs to the model should be directly sourced from QTel's operating and financial systems, or other solid sources that can be verified and audited to ensure cost causality (for example the use of ABC interviews and technical-calculation data).

Costs can be categorized into a more manageable set of inputs for the cost model allocation stages. There should be no pre-allocation of costs outside of the costing system, e.g. if the fixed asset register only records duct in a single code, the accounting entries in relation to duct should not be split between core duct, access duct and shared duct prior to entering the cost model input layer.

With respect to model parameters, the documentation should include justifications for any assumptions that are used. If expert judgments are used, the expert's name, his/her position and a justification for the assumption is to be included. If sampling and statistical methods are used, the documentation should include details of:

- The sample per se;
- Detailed statement of the statistical sampling techniques used or which generally accepted statistical techniques the sample was based on;

Justification why the sample is statistically significant and objective.

#### 4.10.2.2 Calculation results

The full results and product reports cannot be specified in advance for all products. The following describes the general expectation and level of detail that should be produced. The reports and system is expected to be flexible to enable a variety of reports to satisfy likely future investigations.

Product reports should cover:

- Product Code:
- Product Group;
- Product Name;
- Relevant Market allocations to indicate how revenues/cost of this product allocates to the Relevant Market(s);
- Volume;
- Price;
- Revenue:
- Total Unit Cost, split by cost type (see below);
- Total Cost, split in the same categories.

Ultimately, the allocation of costs and revenues will be to individual services. QTel must include a two dimensional flexibility to present the costs and revenues, where a "drill down" is possible, or else cost analysis data that enables such investigations to be carried out. The required reporting to achieve this transparency as described in the pro-forma accounts.

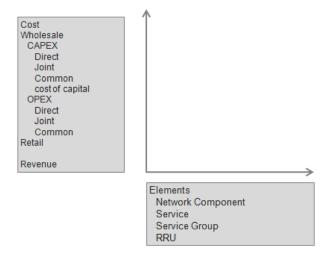


Figure 7 Analysis is required of individual or groups of products by cost type

The first dimension is on the service level. A grouping / filtering according to the different levels of the service hierarchy has to be enabled:

- Service (one service or a number of services together);
- Service Group (to be defined the reports must be flexible). It should be possible to define
  Markets to group the products;
- Entire RRU.

The second dimension is according to the cost level. The following dimensions have to be distinguished:

- Wholesale transferred costs;
- Capital costs (depreciation, capital employed and cost of capital);
- Operating costs (direct, pay cost, overhead etc.);
- Outpayments to other operators;
- Network components' cost (only in the case of network products from the Wholesale network RRUs);
- Business sustaining;
- Retail cost of sales (separable into capital and operating costs).

Network component should enable their costs to be broken down by the cost types (capital, operational etc.) to give transparency of the cost sources.

The representation of any sensible combination has to be enabled (e.g. via specific reports, or Excel Pivots tables on source data). These reports have to be:

- (i) implemented in the cost model; and
- (ii) made available in form of flexible reports. They have to be easily transferrable to Excel.

**Revenues** will be directly allocated to the services to which they relate based on accounting records and billing system information. In cases where direct allocation is not possible (e.g. bundles), revenues should be attributed on the basis of causation to the lowest level possible, without additional assumptions (unless such assumptions are agreed to by ictQATAR).

### 4.10.3 Separated Financial Statements

A key process of the RAS is the creation of Separated Financial Statements (**SFS**) or sometimes called Separated Accounts. Financial information produced for this purpose should be at a level of detail which demonstrates compliance with the principles of non-discrimination and transparency. The data should adequately identify and attribute revenues and costs from various activities performed by QTel.

The provision of SFS is especially important in the case of vertically integrated and multinational organizations, as they make transfer charges transparent and help to assess whether the operator has engaged in any anti-competitive pricing. The outputs from such a system must be capable of independent verification (auditable) and fairly present the financial position of QTel.

The separated accounts are prepared by QTel for the separate Regulatory Reporting Units ("RRUs"), based on the market activities of QTel in the state of Qatar.

The SFS will follow the RRU structure of the RAS as a whole as set out in section 4.3. and requires the following RRU's:

- a. Wholesale Fixed Core RRU;
- b. Wholesale Fixed Access RRU;
- c. Wholesale Mobile Network RRU
- d. Retail RRU;
- e. Wholesale RRU
- f. Other RRU;
- g. Reconciliation Statement (or Reconciliation RRU)

The pro-forma statements are included in Annex VI.

The SFS will be required on a Historical Cost basis and at a later date on a CESP basis.

Question 17 Have you any comments on the product reports (retail and wholesale), network element reports and SFS?

### 4.10.4 Audit and Statement of compliance

The RAS and SFS and reports should be audited to the level of Properly Prepared in Accordance with (**PPIA**), audit standard. This PPIA review is in line with international practice.

The RAS will include an audit process comprising the examination and verification of QTel's RAS and supporting documents. An audit process will provide clarity, transparency and confidence with QTel's figures. The auditor should be chosen based upon his resources and experience in such a way as to ensure a high level quality of the audit of the separated financial statements.

The main elements to be covered by the audit are, inter alia, but not limited to, the following:

 The scope of costs included in the model and the allocation to individual services and service categories;

- Methodologies used regarding valuation and depreciation of assets;
- Assurances that SFSs are derived from underlying general ledgers, properly prepared, including operational data as volumes and technological parameters;
- Transfer charges in the SFS; and
- The reconciliation between the cost model, the SFSs and the statutory accounts.

The statement of compliance will be prepared and signed by the independent auditor and includes, inter alia but not limited to, the following:

- a. The work done by the auditor;
- b. Whether the auditor has obtained all information and explanations that he or she has required;
- c. Whether, in the auditor's opinion, as far as appears from an examination of them, proper accounting records have been kept by the DSP so as to enable the complete and accurate compilation of required information;
- d. Whether, in the auditor's opinion, the SFS are prepared, in all material respects, in accordance with these Requirements:
- e. A statement of whether the separated financial statements have been properly prepared;
- f. A statement of accounting policies used in the preparation of the Separated Financial Statements:
- g. The full description of the verification methodology followed;
- h. A statement about the methodologies used regarding capitalization, valuation, amortization and allocation;
- i. A statement regarding the appropriate implementation of the CESP regarding the identified efficiency potential;
- j. A statement that the SFS have been prepared in with the accounting requirements of governing legislation in Qatar, in compliance with standard accounting practices with the Direction and Instruction and these Detailed Requirements from ictQATAR.
- k. All identified irregularities and any matters of emphasis;
- I. Any other comments and remarks;
- m. The conclusions of the auditor.

As part of this process, QTel's Chief Executive Officer and Chief Financial Officer are required to sign a Representation Letter, attesting to the auditors that the accounts have been prepared in accordance with the principles defined by ictQATAR for Regulatory Accounting System.

## 5 Timeframe for implementing the RAS

### 5.1 RAS submissions – general provision

The HCA/FAC elements of the RAS, together with a description of the RAS, must be submitted for each financial year within **6 months** of the end of the financial year. This allows for a reasonable time for the annual audit which has to be reflected e.g. in the SFS. This should include the RAS cost model itself together with reports on network costs, transferred product costs, retail products costs and the SFS as set out in 4.10 above.

The Accounting Manual and system description shall be delivered at least 4 months in advance of the intended RAS completion date (i.e. no later than 2 months after the financial year end). The pro forma auditor's report should also be supplied. The pro forma SFS reports should also be supplied. These are needed for approval, and possible adjustments by ictQATAR.

All changes from the previous version should be highlighted.

During the RAS implementation, QTel will provide ictQATAR with the outputs of the steps shown above. Any required adjustments to the reports and SFS, that vary from these instructions should be reported on to ictQATAR when they become apparent.

The timing for the submission of the RAS and SFS on a CESP basis will be determined at the time when CESP is implemented. ictQATAR anticipates that this will be delivered to the same schedule as FAC.

ictQATAR reserves the right to secure the delivery of the RAS with Performance Bonds.

### 5.2 Specific provisions for RAS 2010, RAS 2011and RAS 2012

RAS 2010 and RAS 2011	RAS 2012	Content	
1 December 2012	1 December 2012	Written status report regarding planning of the RAS.	
fortnightly, starting from 1 December 2012	+ 3 months	Written monthly status report regarding the implementation of the RAS. This has to include a full overview of the past and planned activities any potential issues with the implementation of the RAS.	
1 February 2013	+ 3 months	Pro forma of the auditor's statement (as per Section 4.10)	
1 February 2013	+ 3 months	Complete description of the proposed RAS.	
1 February 2013	+ 3 months	Accounting Manual (as per Section 4.10)	
15 February 2013	+ 3 months	ictQATAR review. approval and changes to the RAS description and accounting manual.	
1 May 2013	29 August	Delivery of RAS 2010 and 2011.	
	2013	For the avoidance of any doubt, this will include:	
		<ul> <li>The RAS cost model with user guide (cf. section 4.10.2);</li> </ul>	
		<ul> <li>Documentation as (cf. section 4.10);</li> </ul>	
		o Description of the RAS (cf.	
		section 4.10.1)	
		o Product reports;	
		<ul><li>Reports;</li><li>SFS (cf. section 4.10.3);</li></ul>	
		, , ,	
		Audit and Statement of compliance opinion  (of section 4.10.4):	
		(cf. section 4.10.4);	

### **Annex I** Definitions and Acronyms

ABC Activity Based Costing accounting methodology is the cost standard

annual financial statement is an integrated part of the annual report and comprises

typically: balance sheet, profit and loss account, cash

flow explanatory notes, auditor's statement

ARF Applicable Regulatory Framework
BSS Business Support Systems
CAPEX CAPital Expenditure

CC Current Costs

CCA Current Cost Accounting

CESP Cost of Efficient Service Provision

cost base primarily the "HCA family" and the "CCA family" are used.

CESP is typically in the "CCA family", but includes

efficiency adjustments have been made.

cost components is an umbrella term for direct costs, joint costs and

common costs

Cost Model The (electronic) framework for allocating costs and

revenues

cost pools where do costs accrue (e.g. copper plant, tandem

switching centre, ...)

cost centres a type of cost pool that relates to a functional area within

the operator – the cost centre has all of the relevant costs

of the team

cost standards (= accounting methodology) like FAC; FDC, LRIC, FL-

LRIC, FL-LRAIC, SAC and EDC. A combination of the

afore mentioned standards is possible.

cost types which costs accrue (e.g. personnel cost, rental cost,

CAPEX for switches, ...)

CoC Cost of Capital

CPE Customer Premises Equipment
CVR cost-volume relationship
DSP Dominant Service Provider
EDC Embedded Direct Cost

EPMU equivalent proportional mark-up

FAC Fully Allocated Costs
FDC Fully Distributed Costs

FY Financial Year

FL-LRAIC Forward Looking - Long Run Average Incremental

Costing

FL-LRIC Forward Looking - LRIC
FCM Financial Capital Maintenance

GBV Gross Book Value
HC Historic Costs

HCA Historic Cost Accounting IC Incremental Cost IP Internet Protocol

ISDN Integrated Services Digital Network
LRAIC Long Run Average Incremental Costs

LRIC Long Run Incremental Cost
MEA Modern Equivalent Asset

NBV Net Book Value

NGA Next Generation Access NGN Next Generation Network

OCM Operational Capital Maintenance

one-off tariffs as installation or set-up rates for the initial

implementation (cf. recurring tariffs)

OPEX Operational Expenses
OSS Operational Support Systems

PDH Plesiochronous Digital Hierarchy

PPIA Properly Prepared in Accordance with audit standard

POTS Plain Old Telephony Services
PSTN Public Switched Telephone Network

price control method Cost orientation, Benchmarking, Price Cap, Retail Minus,

..

products Products offered by the Service provider. For the RAS

the terms "product" and "service" have the same

meaning

Q1F 1st Fixed Licence
Q1M 1st Mobile Licence
Q2M 2nd Mobile Licence

RAS elements Costing Methodology; Cost Model per se; Cost Model

documentation; Separated financial statements; Report

of an independent auditor

RAS Regulatory Accounting System; = Regulatory Cost

Accounting System

recurring tariffs as periodic lease or rental rates for the use of facilities,

equipment and other identified resources (cf. one-off

tariffs)

RRU Regulatory Reporting Unit

SAC Stand Alone Costs

SDH Plesiochronous Digital Hierarchy

Separated Accounts are formed for the regulatory reporting units of the DSP

SFS/SA Separated Financial Statements = separated accounts

service category product group, resp. product

service see product

tariffs = price = charges; excludes License Fee and Industry

Fee as defined in Annexure H of the Licenses

transfer tariffs = transfer charges =transfer prices

TT Transfer Tariffs

WACC Weighted Average Cost of Capital

WC Working Capital

### Annex II References

- EC; "COMMISSION RECOMMENDATION on accounting separation and cost accounting systems under the regulatory framework for electronic communications"; 19 Sep 2005; (2005/698/EC), ("EC recommendation accounting II")
- EC; "COMMISSION RECOMMENDATION on interconnection in a liberalised telecommunications market (Part 2 Accounting separation and cost accounting)"; 8 Apr 1998; 98/322/EC; (EC recommendation accounting I")
- EC; "COMMISSION STAFF WORKING DOCUMENT Explanatory Memorandum of the Commission Recommendation ON ACCOUNTING SEPARATION AND COST ACCOUNTING SYSTEMS UNDER THE REGULATORY FRAMEWORK FOR ELECTRONIC COMMUNICATIONS"; 19 Sep 2005;in reference to 2005/698/EC, ("EC recommendation accounting explanatory memorandum")
- ERG; "ERG COMMON POSITION: Guidelines for implementing the Commission Recommendation C (2005) 3480 on Accounting Separation & Cost Accounting Systems under the regulatory framework for electronic communications", ERG (05) 29; ("ERG position accounting")
- IRG; "Principles of implementation and best practice regarding accounting separation and cost accounting", Nov 2002; ("IRG PIB Accounting")
- IRG; "Principles of Implementation and Best Practice regarding the use of current cost accounting methodologies as applied to electronic communication activities", rev1 Jan 2006; IRG (05) 40rev1; ("IRG PIB CCA")
- ITU; Regulatory Accounting Guide March 2009.

### **Annex III Questions**

Views and comments, on the fullest extent possible, on this CD are invited from industry participants, other stakeholders and interested parties. We would ask to provide views and comments on this CD generally and on a number of specific questions in particular. A complete list of the questions is contained in the following list of questions:

Question 1	Do you agree that currently Fully Allocated Cost (FAC) based on HCA is currently the required cost base and cost standard?	
Question 2	Do you currently see addiditional bases required for regulatory controls? If yes, which bases do you foresee and why?	7
Question 3	Are there comments or additional requirements on the overall guiding principles?	12
Question 4	Do you agree that ictQATAR should have full access to the RAS and how can this be ensured?	12
Question 5	Do you agree that a wholesale unit is required? If not how should inter- operator costs be reported on?	13
Question 6	Are there changes required to the RRUs? What are the changes and why are they required?	13
Question 7	Please indicate if there are reasons for not using FCM as part of the CCA/CESP cost base.	18
Question 8	What are the features and timeframes for CESP reporting, if this is required?	18
Question 9	Is there a need for incremental costing and where would this be applied?	21
Question 10	If an IC approach is required a) how should it be implemented? b) which increments should be defined? c) what would be advantage?	21
Question 11	Do you agree with the cost transferral approach? Alternatively, if cost transferrals are to be based on for example the wholesale rates paid by other service providers then how should internal transfers such on an on-net call be defined, as these services are not available externally?	22
Question 12	Do you agree with the absorbed cost approach for business sustaining type costs or should these be allocated using a mark-up regime?	24
Question 13	Do you agree with the principles for moving the RAS to cope with NGN and NGA costs? If there are other suggestions, please elaborate.	24
Question 14	Fibre in the loop is expected to become a major cost and major service providing platform. Are there other approaches to ensure adequate cost information is available?	24
Question 15	Do you agree with the capping of WC and cash and is this a reasonable level?	25
Question 16	Do you agree with the retail cost allocation method? ictQATAR is well aware of the limitations and the above approach is only an <i>indication</i> of a product's cost value and it cannot be taken as a definitive basis for evaluations and price controls. Price control precedures are not part of this Consultation.	26
Question 17	Have you any comments on the product reports (retail and wholesale), network element reports and SFS?	29

## **Annex IV Table of Figures**

Figure 1	Simplified elements of the RAS showing two related reporting outputs	6
	Generic structure of RAS and Regulatory Reporting Units (RRUs)	
Figure 3		
Figure 4	Cost Types and their allocation	
Figure 5	Incremental Cost ("IC") versus Stand Alone Cost ("SAC")	21
Figure 6	Cost allocation hierarchy –minimum requirements (illustrative)	23
Figure 7	Analysis is required of individual or groups of products by cost type	28

## **Annex VI Separated Financial Statements**

The following defines the Separated Financial Statements required from QTel. The statements are based on ictQATAR's requirements and experience of the RAS developed by QTel.

The statements may be amended to reflect the detailed products and network components that are actually employed. Any such amendments have to be approval by ictQATAR by prior submission of the proposed pro forma statements. In general, ictQATAR expects fuller details to be disclosed rather than less, so amendments that reduce the information breakdowns in terms of cost types or product separation, are likely to be rejected.

The RRU statements will have zero values in many entries, although still indicated by a "x" entry in the below.

For the absence of doubt, the pro forma SFS, in some places, only indicate the general types of information required and the minimum level of detail required to meet the primary aims. For example the list of products and network components is illustrative only – the full list will be more extensive (to be finalised and submitted by QTel before the final RAS results are submitted). The cost type and detailed analysis indicates the minimum level of breakdown expected. Some variations in the details of the final reports are anticipated but these should not be substantial. In any event variations must be agreed with ictQATAR before the final results are submitted.

## **Wholesale Fixed Network Access RRU**

#### Wholesale Fixed Access Network RRU

PROFIT AND LOSS ACCOUNT	_					
for the year ended 31 December 20xx	20xx	previous year				
	QAR'm	20yy QAR'm				
Turnover			-			
Charges to other RRUs	xx	XX				
External turnover Total turnover	xx xx	XX XX	-			
Total tallovel	^^	**				
•						
Costs Depreciation	xx	xx				
Business sustaining	xx	xx				
Operating costs	xx	xx				
	xx	xx	-			
Transfer charges from other RRUs						
Wholesale Fixed Core	xx	XX				
Wholesale Mobile Network Retail	xx xx	xx xx				
Other	xx	XX	_			
			=			
Total costs	xx	XX				
Return	xx	xx	•			
RETURN ON MEAN CAPITAL EMPLOYED	_					
	QAR'm	QAR'm				
Mean capital employed	xx	xx	-			
Return on mean capital employed	xx	XX				
Return on turnover	xx	XX				
STATEMENT OF MEAN CAPITAL EMPLOYED		_				
for the year ended 31 December 20xx	20xx	20уу				
	QAR'm	QAR'm	=			
Non-current assets						
Property, plant and equipment Other	xx xx	xx xx				
Total non-current assets	xx	ХХ	=			
Current Assets						
Inventories & stock	xx	XX				
Accounts receivable and prepayments Bank balances and cash	xx xx	XX XX				
Total current assets	xx	ХХ	-			
Currebt Liabilities						
Accounts payable, accruals and deferred revenue Provisions for liabilities and charges	xx xx	xx xx				
Total current liabilities	xx	XX	=			
Mean capital employed	xx	хх				
			•			
SUPPORTING ANALYSIS	<del></del>		=			
for the year ended 31 December 20xx						
Statement of turnover	20xx	20yy	- Ot-1)			
Statement of turnover	QAR'm	nal Turnover (non QAR'm	Q(e)			
Turnover fixed voice and data Fixed voice	xx	xx				
Fixed data (broadband)	xx	XX				
Leased circuits Fixed wireless	xx xx	xx xx				
Fixed other	XX	xx	_			
Turnover mobile	xx	XX				
Mobile Voice	xx	XX				
Mobile Data Mobile SMS	XX	XX				
Mobile other	xx xx	xx xx	_			
	xx	ХХ				
Turnover other TV services	xx	xx				
Other services	XX	xx	-			
	xx xx	xx xx				
Statement of as at his casts			-			
Statement of costs by category for the year ended 31 December 20xx						
	Operating costs (excluding	Depreciation	Mean Capital		Cost of capital	Total operating and capital
	depreciation)	expense	Employed	(ictQ defined)	employed	costs
Installations	QAR'm	QAR'm	QAR'm	% V%	QAR'm MCE x RoR	QAR'm
Installations Copper access network	xx xx		xx xx	,		XX XX
Fibre access network Fixed wireless access services	xx xx		xx xx	*		xx xx
Other access services	xx	xx	xx	y%	MCE x RoR	XX
Total costs	xx	xx	xx		xx	xx
	-					

ХX

for the year ended 31 December 20xx			Supporting					ŀ	•	Total												
		Operating costs (excluding depreciation)	Operating costs (excluding depreciation) incl overheads and business	Depreciation expense	Mean Capital Employed	Mean Working F Capital Ret Employed d	Rate of Cost Return (ictQ em defined) em	Lost of capital operating Cost of capital and employed capital costs	lotal cost per and unit of capital usage costs	volume - effective usage of the												
Network element costs	Network element c	QAR'm	sustaining QAR'm	QAR'm	QAR'm	QAR'm	°	QAR'm QAR'm	7'm QAR	# unit	of usage											
led network element																						
E side copper	apc	×	×	×	×	×		MCE x RoR		×	Se											
D side copper	def	×	×	×	×	×	y% MC	MCE x RoR	××	×	#lines											
PSTN line card	ghi	×	×	×	×	×		MCE x RoR		×	Se											
PSTN and ISDN BRI installations	ΙX	×	×	×	×	×		MCE x RoR		×	itallations											
xyz	etc	×	×	×	×	×		MCE x RoR														
(list)		×	X	×	×	×		MCE × RoR		-	direct allocation											
		×	×	×	× i	×		MCE × Rok														
		××	× 3	×	× ;	×		MCE × ROK														
		×××	ž ž	×××	X X	××		MCF x ROR														
		××	××	××	<b>*</b> *	× ×		MCF × RoR														
		×	×	××	×	××		MCE x RoR														
		×	×	×	×	×		MCE x RoR														
		×	×	×	×	×		E x RoR														
Other access elements		×	×	×	×	×		MCE x RoR														
										ı												
Total costs		×	×	×	×	×		×	××													
		u			:								<u>-</u>		:							
Detailed Statement of Wholesale fixed access product costs for the year ended 31 December 20xx	costs	=1	l otal costs (Fixed Access plus transferred in)	Access plus tran	Sterred In)									Lotal costs transferred in, excluding Access network costs. Expected to be zero in most Supporting	d In, excludin	ig Access ne	twork costs.	Expected to	o be zero in m	ost cases		1
			Revenue	Operating costs (excluding depreciation)	Supporting Operating Costs (excluding in	Outpayments Br (national or su international)	Business Depr sustaining ex	Mean Depreciation Capital expense Employed	Mean Mean Capital Capital Employed Employed	Rate of Return (ictQ	Total Cost of operating capital and employed capital	g Cost per unit of usage	Total volume as sold sold volumes	Operating Operating Outpayme costs costs nts (excluding (excluding (national or depreciatio depreciation) internation	Operating Outpayme costs nts (excluding (national or epreciation) internation	Business sustaining	Depreciati M on Ca expense Emp	Mean Mean Capital Capital Employed Employed	ing Return (ictQ	Cost of or capital employed	D	Cost per unit of usage
					"					(naillen)				n) incl overheads				5 5 7				
Wholesale product cost	Product code	ı	QARm	QARm	QAR'm	QAR'm	QAR'm	QAR'm QAR'm	Kim QARim	%	QAR'm QAR'm	QAR	# unit of usage	QAR'm QAR'm	QARm	QAR'm	QAR'm QA	QAR'm QAR'm	% E.	QAR'm	QARm	QAR
רוח	abc		×	×	×	×	×	×					xx # line			×	×	×	λ/	MCE x RoR	×	×
Bit stream access	def		×	×	×	×	×	×								×	×	×	λ,	MCE x RoR	×	×
duct access	ghi		×	×	×	×	××	×								×	×	×	λ%	MCE x RoR	×	×
(list)	etc		×	×	×	×	×	×					XX			×	×	×	λ%	MCE x RoR	×	×
			× 3	× ;	× 3	× }	×	×					× 3			× ;	× ;	× ×	% ^ ^ ^	MCE × RoR	× ;	× ×
			ž ×	××	×	××	××	××					× ×			ξ×	X X	í ×	° '^	MCE x RoR	××	X X
			×	×	×	×	×	×					××			×	×	×	· / /	MCE x RoR	×	×
			×	×	×	×	×	×					XX			×	×	×		MCE x RoR	×	×
			×	×	×	×	×	×					×			×	×	×	у%	MCE x RoR	×	×
			X i	×	X	×	×	×					×			×	×	×	% ×	MCE × RoR	×	×
			ž ž	××	ž ž	××	X X	××	× × × ×		y% MCE x RoR x	××	× ×	XX XX	× ×	ž ž	ž ž	ž ž		MCE x RoR	× ×	× ×
			×	×	×	×	×	×					XX			×	×	×	, % ,	MCE x RoR	×	××
			×	×	×	×	×	×					×			×	×	×	λ%	MCE x RoR	×	×
Total costs	•	ı	××	××	××	××	×	××	xx		xx	××		xx xx	×	×	×	×	xx	××	××	×
	•																					ĺ

#### **Wholesale Fixed Network Core RRU**

#### Wholesale Fixed Core Network RRU

PROFIT AND LOSS ACCOUNT		
for the year ended 31 December 20xx	20xx QAR'm	20yy QAR'm
Turnover		
Charges to other RRUs	xx	XX
External turnover	xx	XX
Total turnover	xx	xx
Costs		
Depreciation	xx	xx
Business sustaining	xx	XX
Operating costs	XX	xx
External charges (outpayments)	xx	XX
	xx	xx
Transfer charges from other RRUs		
Wholesale Fixed Access	xx	XX
Wholesale Mobile Network	xx	XX
Retail	xx	XX
Wholesale RRU	xx	XX
Other	XX	xx
Total costs	xx	xx
Return	xx	xx

for the year ended 31 December 20xx	20xx QAR'm	20yy QAR'm
Mean capital employed	xx	xx
Return on mean capital employed	xx	xx
Return on turnover	xx	xx

	20xx QAR'm	20yy QAR'm
Non-current assets		
Property, plant and equipment	XX	XX
Other	XX	XX
Total non-current assets	xx	xx
Current Assets		
Inventories & stock	XX	xx
Accounts receivable and prepayments	xx	xx
Bank balances and cash	XX	xx
Total current assets	xx	xx
Accounts payable, accruals and deferred revenue	xx	xx
Provisions for liabilities and charges	XX	xx
Total current liabilities	xx	XX

Mean capital employed

Total turnover

SUPPORTING ANALYSIS		
for the year ended 31 December 20xx		
	20xx	
Statement of turnover	Internal Turnover QAR'm	External Turnover (not C
Turnover fixed voice and data		
Fixed voice	xx	XX
Fixed data	xx	xx
Fixed wireless	xx	xx
Leased circuits	xx	XX
Fixed other	xx	XX
	xx	xx
Turnover mobile		
Mobile Voice	xx	XX
Mobile Data	xx	XX
Mobile SMS	xx	xx
Mobile other	xx	xx
	xx	xx
Turnover other		
TV services	xx	xx
Other services	xx	xx
	•	

Statement of costs by category						
for the year ended 31 December 2009						
	Operating costs (excluding depreciation)	Depreciation expense	Mean Capital Employed	Rate of Return (ictQ defined)	Cost of capital	Total operating and capital costs
	QAR'm	QAR'm	QAR'm	%	QAR'm	QAR'm
Fixed conveyance						
Voice Switching	XX	xx	XX	y%	MCE x RoR	XX
Interswitch Transmission (voice)	XX	XX	XX	у%	MCE x RoR	XX
International transmission	xx	xx	XX	y%	MCE x RoR	XX
	xx	xx	xx		xx	xx
Data networks						
ADSL & Other Internet components	XX	xx	XX	xx	MCE x RoR	XX
ADSL transmission	XX	XX	XX	у%	MCE x RoR	XX
Other data platforms	xx	xx	XX	y%	MCE x RoR	XX
	xx	xx	xx		xx	xx
Other networks						
Other telephony platforms	XX	XX	XX	у%	MCE x RoR	XX
Other fixed transmission	XX	XX	XX	у%	MCE x RoR	XX
	xx	xx	xx		xx	xx
Outpayments						
National outpayments	XX	XX	XX	у%	MCE x RoR	XX
International Outpayments	XX	XX	XX	у%	MCE x RoR	XX
International carrier admin	XX	XX	XX	у%	MCE x RoR	XX
	xx	xx	xx		xx	XX
Interconnect Product Management (national wholesale)	xx	xx	xx	у%	MCE x RoR	XX
Other non-telephony components	xx	xx	xx	у%	MCE x RoR	хх
Other costs	xx	xx	xx	у%	MCE x RoR	XX
Total costs	xx	xx	xx		xx	xx

xx

xx

# Wholesale Fixed Network Core RRU: detailed statement of cost of production

for the year ended 31 December 20xx			Supporting					i		Total					
			Operating costs (excluding depreciation) incl	⊆	∑		Rate of Cost of Return capital	Total of operating al and	ng Cost per unit of	volume - effective					
		depreciation)	overheads and business	expellse	Employed	Employed def	defined) employed	ed capital costs	nsage	the					
Network element costs	Network element co	c QAR'm	sustaining QAR'm	QAR'm	QAR'm	QAR'm	% QAR'm	n QAR'm	, QAR		unit of usage				
International switches	abc	×	×	×	×	×				×	# minutes				
Core voice swornes PSTN transmission	api api	× ×	××	××	××	××	y% MCE x RoR		× ×	××	# minutes				
	: 5 <del>-</del>	×	×	×	×	×				×	# calls or messages				
xDSL transmission	mno	×	×	×	×	×				×	effective kbit/s				
	etc	×	×	×	×	×				-	direct allocation				
		×	×	×	×	×									
		× 3	× ;	× 3	× ;	×									
		××	× ×	××	×××	××									
		×	×	×	×	ž ×									
		×	×	×	×	×									
		×	×	×	×	×									
		×	×	×	×	×									
Other core elements		×	×	×	×	×	y% MCE x RoR								
Total costs		××	xx	xx	××	xx		×	xx xx						
Detailed Statement of wholesale fixed core product costs	s		Total costs (Fixed Core plus transferred in)	Core plus trar	sferred in)									Total costs transferred in, excluding Core network costs. E.g.: terminating segments of IPLC in Fixed Access unit	
for the year ended 31 December 20xx		ı			Supporting						ř	_	1	Supporting Outpaym	
				Operating		Outpayments Bus	Business Depresiation		Mean	Rate of	Lotal Cost of operating	_	Total	ents Nean Rate of 10tal Nean Mynchina Batum Cost of operating (	per
			Revenue	_	(excluding (depreciation) in	(national or sust international)				(ictQ	capital and employed capital	l unit of al usage	sold	reacons cosmos on Capital Capital recent capital g or sustaining expense Employed Finducial defined.	of ge
					incl				n diameter		costs	s	Solino	neniatio Empoyed	
Wholesale product cost	Product code	o.l	QAR'm	QAR'm	QAR'm	QAR'm QA	QAR'm QAR'm	n QAR'm	QAR'm	%	QAR'm QAR'm	m QAR	# unit of usage	e GAR'II GAR'II GAR'II GAR'II GAR'II GAR'II GAR'II GAR	ω W
International termination to fixed	apc		×	×	×	×	×			%^	E × RoR			xx	×
International to XX	def		×	×	×	×	×			%	MCE × RoR		* *	xx xx xx xx xx xx v% MCE x RoR xx	×
IP transit for other operators	ilg		×	×	×	×	×			۸%	E x RoR		×	xx xx xx xx xx y% MCE x RoR xx	××
hubbing	兰		×	×	×	×	×			у%	MCE x RoR			xx xx xx xx xx y% MCE x RoR xx	××
	etc		×	×	×	×	×			%\ '	E × RoR			xx xx xx xx y% MCE x RoR xx	××
			× i	× i	×	×	×			%, '	E × RoR			xx xx xx xx xx y% MCE x RoR xx	×
			× ;	×	×	×	×			y%	E × KOK POB			XX XX XX XX XX XX Y% INCEX KOK XX	× ×
			X X	ŧ ×	: ×	ŧ ×	: ×			% ^ ^ /	E × RoR			xx xx xx xx xx xx y% MCE x RoR xx	X X
			×	×	×	×	××			, x	E x RoR			xx xx xx xx xx y% MCE x RoR xx	××
			×	×	×	×	×	×	xx	%×	MCE x RoR	××	××	xx xx xx xx xx xx y% MCE x RoR xx xx	××
			×	×	×	×	×			% ×	E × RoR			xx xx xx xx xx y% MCE x RoR xx	×
			× ×	××	× ×	××	××			% ^ ^ ^	E × ROR			XX XX XX XX XX Y% WCE X ROK XX	××
			×	×	×	×	×			, x	E × RoR			xx xx xx xx xx y% MCExRoR xx	×
the state of the s		1		1									1.		;
lotal costs			XX	XX	XX	XX	XX	x	xx xx		XX	xx xx	Ī	XX XX XX XX XX XX XX XX	××
													Ī		ĺ

## **Wholesale Mobile Network RRU**

#### Wholesale Mobile Network RRU

PROFIT AND LOSS ACCOUNT						
for the year ended 31 December 20xx						
for the year ended 31 December 2000	20xx QAR'm	20yy QAR'm				
Turnover	<u> </u>	QARIII				
Charges to other RRUs	xx	XX				
External turnover Total turnover	xx xx	XX XX				
Costs						
December 1						
Depreciation Business sustaining	xx xx	xx xx				
Operating costs	xx	xx				
	xx	XX				
Transfer charges from other RRUs Wholesale Fixed Access	xx	xx				
Wholesale Fixed Core	xx	XX				
Retail Wholesale RRU	xx xx	XX XX				
Other	XX	XX				
	xx	XX				
Total costs	xx	xx				
Return	xx	ХХ				
RETURN ON MEAN CAPITAL EMPLOYED	20xx	20yy				
	QAR'm	QAR'm				
Mean capital employed	xx	xx				
Return on mean capital employed	xx	xx				
Return on turnover	xx	xx				
STATEMENT OF MEAN CAPITAL EMPLOYED						
for the year ended 31 December 20xx	20xx	20yy				
	QAR'm	QAR'm				
Non-current assets						
Property, plant and equipment Other	xx xx	XX XX				
Total non-current assets	xx	xx				
Current Assets						
Inventories and stock Accounts receivable and prepayments	xx xx	xx xx				
Bank balances and cash	xx	XX				
Total current assets	xx	XX				
Accounts payable, accruals and deferred revenue	xx	XX				
Provisions for liabilities and charges Total current liabilities	xx xx	XX XX				
Mean capital employed	xx	xx				
SUPPORTING ANALYSIS						
for the year ended 31 December 20xx	20xx					
for the year ended 31 December 20xx						
	Internal Tumover QAR'm		r (non Qtel)			
for the year ended 31 December 20xx  Statement of turnover  Turnover mobile	Internal Turnover QAR'm	QAR'm	r (non Qtel)			
for the year ended 31 December 20xx  Statement of turnover  Turnover mobile  Mobile Voice	Internal Turnover QAR'm	QAR'm xx	r (non Qtel)			
for the year ended 31 December 20xx  Statement of turnover  Turnover mobile  Mobile Voice  Mobile Data  Mobile SMS	Internal Turnover QAR'm xx xx xx	QAR'm xx xx xx	r (non Qtel)			
for the year ended 31 December 20xx  Statement of turnover  Turnover mobile  Mobile Voice  Mobile Data	Internal Turnover QAR'm xx xx	QAR'm xx xx	r (non Qtel)			
for the year ended 31 December 20xx  Statement of turnover  Turnover mobile  Mobile Voice  Mobile Data  Mobile SMS  Mobile other	Internal Tumover QAR'm xx xx xx xx xx	QAR'm  xx  xx  xx  xx	r (non Qtel)			
for the year ended 31 December 20xx  Statement of turnover  Turnover mobile  Mobile Voice  Mobile Data  Mobile SMS	Internal Tumover QAR'm xx xx xx xx xx	QAR'm  xx  xx  xx  xx	r (non Qtel)			
Statement of turnover  Turnover mobile  Mobile Voice  Mobile Data  Mobile SMS  Mobile other  Turnover fixed voice and data  Fixed voice  Fixed data	Internal Turnover QARm  xx xx xx xx xx xx xx xx	QAR'm  xx xx xx xx xx xx xx xx	r (non Qtel)			
Statement of turnover  Turnover mobile Mobile Voice Mobile Data Mobile SMS Mobile other  Turnover fixed voice and data Fixed voice Fixed data Fixed voice Fixed data Fixed voicesselesselesseleased circuits	Internal Turnover QAR'm  xx x	QAR'm  xx xx xx xx xx xx xx	r (non Qtel)			
for the year ended 31 December 20xx  Statement of turnover  Turnover mobile  Mobile Voice  Mobile Data  Mobile SMS  Mobile other  Turnover fixed voice and data  Fixed voice  Fixed data  Fixed wireless	Internal Tumover QAR'm  xx x	QAR'm  xx	r (non Qtel)			
Statement of turnover  Turnover mobile  Mobile Voice  Mobile Data  Mobile Other  Turnover fixed voice and data  Fixed voice  Fixed data  Fixed data  Fixed circuits  Fixed other	Internal Turnover QAR'm  xx x	QAR'm  xx xx xx xx xx xx xx	r (non Qtel)			
Statement of turnover  Turnover mobile Mobile Voice Mobile Data Mobile SMS Mobile other  Turnover fixed voice and data Fixed voice Fixed data Fixed voice Fixed data Fixed voicesselesselesseleased circuits	Internal Tumover QAR'm  xx x	QAR'm  xx	r (non Qtel)			
Statement of turnover  Turnover mobile  Mobile Voice  Mobile Data  Mobile SMS  Mobile other  Turnover fixed voice and data  Fixed voice Fixed data Fixed voice Fixed data Fixed voicess Leased circuits Fixed other	Internal Tumover QARm  xx x	QAR'm  XX X	r (non Qtel)			
Statement of turnover  Turnover mobile  Mobile Voice  Mobile Data  Mobile SMS  Mobile other  Turnover fixed voice and data  Fixed voice  Fixed data  Fixed data  Fixed directives  Leased circuits  Fixed other  Turnover other  Turnover other  Ty senices	Internal Turnover QAR'm  xx x	QAR'm  XX X	r (non Qtel)			
Statement of turnover  Turnover mobile  Mobile Voice  Mobile Data  Mobile SMS  Mobile other  Turnover fixed voice and data  Fixed voice  Fixed data  Fixed data  Fixed directives  Leased circuits  Fixed other  Turnover other  Turnover other  Ty senices	Internal Tumover QARm  xx x	QAR'm  XX X	r (non Qtel)			
Statement of turnover  Turnover mobile  Mobile Voice  Mobile Data  Mobile SMS  Mobile other  Turnover fixed voice and data  Fixed voice  Fixed data  Fixed data  Fixed directives  Leased circuits  Fixed other  Turnover other  Turnover other  Ty senices	Internal Turnover QAR'm  xx x	QAR'm  XX X	r (non Qtel)			
Statement of turnover  Turnover mobile  Mobile Voice  Mobile Data  Mobile SMS  Mobile other  Turnover fixed voice and data  Fixed voice  Fixed data  Fixed vireless  Leased circuits  Fixed other  Turnover other  Ty services  Other services	Internal Turnover QAR'm  xx x	QAR'm  XX X	r (non Qtel)			
Statement of turnover  Turnover mobile  Mobile Voice  Mobile Data  Mobile SMS  Mobile other  Turnover fixed voice and data  Fixed voice  Fixed data  Fixed data  Fixed directives  Leased circuits  Fixed other  Turnover other  Turnover other  Ty senices	Internal Turnover QAR'm  xx x	QAR'm  XX X	r (non Qtel)			
Statement of turnover  Turnover mobile  Mobile Voice  Mobile Data  Mobile SMS  Mobile other  Turnover fixed voice and data  Fixed voice Fixed data Fixed voice Fixed dista Fixed voice Fixed dista Fixed voice Fixed other  Turnover other  Turnover other  Turnover other  Tournover	Internal Turnover QARm  xx x	QAR'm  XX X	r (non Qtel)	Rate of	Contain	Total operand oxide
Statement of turnover  Turnover mobile  Mobile Voice  Mobile Data  Mobile SMS  Mobile other  Turnover fixed voice and data  Fixed voice Fixed data Fixed voice Fixed dista Fixed voice Fixed dista Fixed voice Fixed other  Turnover other  Turnover other  Turnover other  Tournover	Internal Turnover QAR'm  xx x	QAR'm  xx x			Cost of capital	
Statement of turnover  Turnover mobile  Mobile Voice  Mobile Data  Mobile SMS  Mobile other  Turnover fixed voice and data  Fixed voice Fixed data Fixed voice Fixed dista Fixed voice Fixed dista Fixed voice Fixed other  Turnover other  Turnover other  Turnover other  Tournover	Internal Tumover QARm  xx x	QAR'm  xx x	Mean Capital	Return (ictQ	Cost of capital QAR'm	and capit
Statement of turnover  Turnover mobile Mobile Voice Mobile Data Mobile SMS Mobile other  Turnover fixed voice and data Fixed voice Fixed voice Fixed data Fixed voice Fixed dista Fixed other  Turnover other Turnover other Turnover other To services Other services  Statement of costs by category for the year ended 31 December 20xx  Access Sites: BTS & Node B	Internal Tumover QARm  xx x	AR'm  XX  XX  XX  XX  XX  XX  XX  XX  XX	Mean Capital Employed	Return (ictQ defined) %	QAR'm RoR x MCE	and capit costs
Statement of turnover  Turnover mobile Mobile Voice Mobile Data Mobile SMS Mobile other  Turnover fixed voice and data Fixed voice Fixed data Fixed voice Fixed data Fixed voices Leased circuits Fixed other  Turnover other TV services Other services  Statement of costs by category for the year ended 31 December 20xx  Access Sites: BTS & Node B Access nodes: BSC & RNC	Internal Turnover QAR'm  xx x	QAR'm  xx x	Mean Capital Employed QAR'm	Return (ictQ defined) % y% y%	QAR'm	and capit costs
Statement of turnover  Turnover mobile  Mobile Voice  Mobile Data  Mobile Other  Turnover fixed voice and data  Fixed voice Fixed voice Fixed data Fixed voice Fixed data Fixed other  Turnover other  Tv senices Other services  Statement of costs by category for the year ended 31 December 20xx  Access Sites: BTS & Node B  Access nodes: BSC & RNC  Radio access transmission Core Transmission	Internal Turnover QARm  xx x	QAR'm  xx x	Mean Capital Employed QAR'm xx xx xx xx	Return (ictQ defined) % y% y% y% y%	QAR'm  RoR x MCE	and capit costs
Statement of turnover  Turnover mobile  Mobile Voice  Mobile Data  Mobile SMS  Mobile other  Turnover fixed voice and data  Fixed voice Fixed data Fixed wireless Leased circuits Fixed other  Turnover other  TV services Other services  Other services  Statement of costs by category  for the year ended 31 December 20xx  Access Sites: BTS & Node B  Access nodes: BSC & RNC Radio access transmission	Internal Turnover OARm  xx x	QAR'm  xx x	Mean Capital Employed QAR'm	Return (ictQ defined) %  y% y% y% y% y% y%	QAR'm  RoR x MCE RoR x MCE RoR x MCE	and capit costs

# Wholesale Mobile Network RRU: detailed statement of cost of production

for the year ended 31 December 20xx		Đ.	ţ			Mean Working		Cost of open	Total Cost per																
	-	costs (excluding de depreciation) o	(excluding depreciation) incl overheads and business sustaining	Depreciation Mean Capital expense Employed			Keturn c (ictQ em defined) em	-		of usage of the the element	a of Se														
Network element costs	Network element code	QAR'm	QAR'm	QAR'm	QAR'm	QAR'm	%	QAR'm QA	QAR'm QAR	#	unit of usage	g													
BTS	abc	×	×	×	×	×		MCE x RoR	×		# minutes														
RNC	def	×	×	×	×	×	y% MC	MCE x RoR	×	××	# minutes														
Nooe B	IB 3	× ;	×	×	×	×		MCE × ROK	××		# minutes	3000330													
Pre paid charging platform	mno	X X	××	××	ξ×	ŧ ×		MCE x RoR	<b>*</b> ×		# calls or messages	essages													
SMS server	bdı	×	×	×	×	×		MCE × RoR	×		# messages														
Other mobile elements	etc	× ;	×	××	×	×		MCE × RoR	× ;	× ;															
(isil)		ž ž	××	××	××	××		MCE × ROR	××	××															
		×	×	×	×	×		MCE x RoR	×	×															
		×	×	×	×	×		MCE x RoR	×	××															
		×	×	×	×	×		MCE × RoR	×	×															
		×	× 3	× ;	×	×		i × KoK	×	×															
		ž ž	××	××	××	××		MCE x ROR	××	××															
										:															
Total costs		×	×	×	×	×		×	××	××															
Parailed Castomont of whalesale matile and ded onto		Ē	Total code (Makilo alio tenadomod in)		<u>[</u>										Tatal social is and in a well-disa Melils and index and For intermediated activities and that any social definations		M Sign	200				1	3		Γ
for the year ended 31 December 20xx		5	tal costs (Mobile	pius transferre	ed III)										Lotal costs transferred	rrea m, exciua	ng Mobile ner	WOLK COSTS.	E.g.: Interna	nonai gatev	way costs ma	t are part of FI	n accore n	nsiness	7
ינו זום לפנו פווספר לו הפליפוונים! בלהא			Revenue	Operating costs (excluding	Supporting Operating Costs (excluding in	Outpayments Bu (national or surinternational)	Business Dep sustaining ex	Depreciation Cal expense Emp	Mean Mean Capital Capital Employed Employed	n Rate of ng Retum al (ictQ	of n Cost of capital	Total operating and capital	Cost per unit of usage	Total volume as sold	Operating Operating costs costs (excluding (excluding depreciati depreciation)	ing ing Outpayments ing (national or tion) international)	nts Business or sustaining al)	Depreciati on 9 expense	ti Mean Capital	Mean Working Capital	Rate of Return Cos (ictQ e	Cost of capital OF employed	Total operating Cc and u capital u	Cost per unit of usage	
					- 10				od E						on) incl overheads					Employed	_				
Wholesale product cost	Product code		QAR'm	QARim	QAR'm	QAR'm	QAR'm G	QAR'm QA	QAR'm QAR'm	, E	QAR'm	QAR'm	OAR	# unit of usage	QAR'm QAR'm	n OAR'm	QAR'm	QAR'm	QAR'm	OAR'm	%	QAR'm (	QAR'm	OAR	
Site sharing	abc		×	×	×	×	×	×	×					xx # sites	×		×			×		MCE x RoR	×	×	
National Mobile termination	def		××	×	×	×	×	×	×						×		××			×		MCE x RoR	×	×	
International mobile termimation to postpaid	ghi		×	×	×	×	×	×	××					# :	×		××			×		MCE × RoR	×	×	
SIMS termination to prepaid	Ν <del>6</del>		× 3	× 3	×	×	× 3	×	× ;					xx # messages	×		×			× 3		MCE × KOK	× ;	× 3	
(ion)	ale ale		÷ ×	××	÷ ×	ŧ ×	ž ž	× ×	××	` >	y% MCE x RoR	SoR xx	ž ž	××	××	××	××	× ×	* ×	××	%%	MCE × RoR	ž ž	× ×	
			×	×	×	××	×	×	×					XX	××		××			×		MCE x RoR	×	×	
			×	×	×	×	×	×	×					××	×		××			×		MCE x RoR	×	×	
			×	×	×	×	×	×	×					××	×		×			×		MCE × RoR	×	×	
			× 3	× ;	×	×	× ;	×	×					×	X ;		×			×		MCE × ROR	×	×	
			ž ×	××	××	××	××	××	××					××××	××		××			××		MCE × ROR	××	××	
			×	×	×	×	×	×	×		// MCE x RoR			×	×		×			×		MCE x RoR	×	×	
			×	×	×	×	×	×	×					××	××		××			×		MCE × RoR	×	×	
			×	×	×	×	×	×	×					××	×		×			×		MCE x RoR	×	×	
Total costs	I		xx	×	××	×	××	×	××	××		xx xx	×		××	××	××	XX XX	×	×		×	×	×	

#### **Wholesale RRU**

#### Wholesale RRU

nolesale RRU  PROFIT AND LOSS ACCOUNT						
for the year ended 31 December 20xx	20xx	20уу				
Turnover	QAR'm	QAR'm	-			
Charges to other RRUs External turnover	xx xx	xx xx				
Total turnover	xx	xx	-			
Costs  Depreciation	<b>10</b> 7					
Business sustaining	xx xx	xx xx				
Operating costs External charges (outpayments)	xx xx	xx xx				
zwoma onalgoo (outpaymonto)	xx	xx	-			
Transfer charges from other RRUs Wholesale Fixed Access	xx	xx				
Wholesale Fixed Core Network Wholesale Mobile Network	xx xx	xx xx				
Retail	xx	xx				
Other	xx xx	xx xx	-			
Total costs	xx	xx	-			
Return	xx	xx	•			
RETURN ON MEAN CAPITAL EMPLOYED	20xx	20yy	<del>-</del>			
Mean capital employed	QAR'm xx	QAR'm xx	-			
Return on mean capital employed	xx	xx				
Return on turnover	xx	XX	•			
STATEMENT OF MEAN CAPITAL EMPLOYED		_				
for the year ended 31 December 20xx	20xx QAR'm	20yy QAR'm	_			
Non-current assets						
Property, plant and equipment Investments in subsidiaries & associates	xx xx	xx xx				
Available-for-sale investments  Total non-current assets	xx	xx xx	=			
Current Assets						
Inventories and stock Accounts receivable and prepayments	xx xx	xx xx				
Bank balances and cash Total current assets	xx xx	xx xx	-			
Accounts payable, accruals and deferred revenue	xx	xx				
Provisions for liabilities and charges  Total current liabilities	XX	xx xx	<u>-</u>			
Mean capital employed	xx	xx	<u>.</u>			
SUPPORTING ANALYSIS for the year ended 31 December 20xx	20					
	<b>20xx</b> QAR'm	<b>20yy</b> QAR'm	<b>=</b>			
Statement of turnover Turnover Fixed Voice						
Voice connections Wholesale line rentals	xx xx	xx xx				
Fixed call origination	xx	xx				
Fixed call terminations International call hubbing	XX XX	xx xx	-			
Turnover Fixed Data	xx	xx				
Fixed Internet Broadband Domestic leased circuits	xx xx	xx xx				
International leased circuits	xx	xx				
Other fixed data	xx xx	xx xx	=			
Turnover Fixed - other Unbundled services (list)						
Fixed other	xx	xx xx	-			
Turnover Mobile National voice termination	xx	xx				
International voice termination National SMS termination	xx xx	xx xx				
International SMS termnation Mobile other	xx xx	xx xx				
Turnover - Other	xx	xx	<u>-</u>			
Roaming Other services	xx xx	xx xx				
Total turnover	xx xx	xx xx	-			
Statement of costs by category for the year ended 31 December 20xx						
	Operating costs (excluding depreciation)	Depreciation expense	Mean Capital Employed	Rate of Return (ictQ defined)	Cost of capital	Total operating and capital cost
Medianal 9 International	QAR'm	QAR'm	QAR'm	QAR'm	QAR'm	QAR'm
National & International outpayments National Outpayments	X		xx	y%	RoR x MCE	X
International Outpayments National carrier admin	x x	x xx	xx xx	y% y%	RoR x MCE RoR x MCE	x x
Roaming Mobile Interconnect Product Management	x x		xx xx	y% y%	RoR x MCE RoR x MCE	x x
International carrier admin	x	x xx	XX XX	y% y%	RoR x MCE	X
Other costs	x		xx	у%	RoR x MCE	x
Total costs	x		xx		xx	:

Detailed Statement of Wholesale product costs	_	Total costs (Wholesale RRU plus transferred in	ale RRU plustr	ransferred in)											Total costs trans	Total costs transferred in, excluding Wholesale unit costs (network cost of production	ling Wholes:	ale unit cos.	's (network α	cost of produ	uction)					
for the year ended 31 December 20xx		Revenue (e	Operating S costs (excluding de depreciation) including including de	Supporting Operating costs Ou (excluding (r depreciation) int	Outpayments E (national or si international)	Business D sustaining	Depreciation M expense	Mean Capital Employed	Mean Ra Working Ra Capital (	Rate of Cost of Return capital (ictQ employed	Total of operating all and red capital costs	ng Cost per unit of usage	r Total volume (as sold)		Operating costs (excluding dedepreciation)	Supporting Operating costs Outpayment (excluding s (national o depreciation) incl international		Business D sustaining	Depreciation expense E	Mean v Capital t Employed El	Mean Working Capital Employed o	Rate of Return (ictQ el	Cost of op capital c	Total coperating Cor and ur capital us	Cost per unit of Ma usage	Market
Wholesale product	Product code	QARim	QAR'm	QAR'm	QAR'm	QAR'm	QAR'm	QAR'm	QAR'm	% QAR'm		n QAR	#	unit of usage	QAR'm	QAR'm	QAR'm	QAR'm	QAR'm	QARm	QARm	QAR'm	QAR'm G	_	QAR as p	as per Dominance defiinition
(lust is illustrative only)																										
Mobile termination to pre paid	apc	×	×	×	×	×	××	×	×	y% MCE x F		×	×	# subscribers	××	×	×	×	×	×	×		MCE x RoR	×	××	M14
Mobile termination to post paid	def	×	×	XX	XX	×	×	××	×	y% MCE x F		×	×	# subscribers	××	×	×	×	×	×	×		MCE x RoR	×	××	14
Fixed line termination	ghi	×	×	X	×	×	×	×	×	y% MCE x h		×	×	# subscribers	×	×	×	×	×	×	×		MCE x RoR	×	×	19
Call to directory enquiries	ᆂ	×	×	XX	XX	×	×	××	×	y% MCE x F		×	×	# subscribers	××	×	×	×	×	×	×		MCE x RoR	×	××	19
Call to emergency services	mno	×	×	XX	XX	×	×	××	×	y% MCE x F		×	×	# minutes	××	×	×	×	×	×	×		MCE x RoR	×	××	19
International termination to other operator	pqr	×	×	XX	XX	×	×	××	×	y% MCE x F		×	×	# minutes	××	×	×	×	×	×	×		MCE x RoR	×	××	19
Unbundled locall copper loop	stu	×	×	×	×	××	××	×	××	y% MCE x RoR		×	×	# subscribers	××	×	×	×	××	××	×	y% MG		××	×	M10
	etc	XX	×	XX	XX	×	××	××	××	y% MCE x h		×	×	# services	××	×	X	×	××	×	×		MCE x RoR	××	××	8
		XX	×	XX	XX	×	××	××	××	y% MCE x h		×	×	# connections	××	×	X	×	××	×	×		MCE x RoR	××	××	8
		XX	×	XX	XX	×	××	××	××	y% MCE x h		×	×	# minutes	××	×	X	×	××	×	×		MCE x RoR	××	××	8
		XX	×	XX	XX	×	××	××	××	y% MCE x h		×	×	# minutes	××	×	X	×	××	×	×		MCE x RoR	××	××	8
		XX	×	XX	XX	×	××	××	××	y% MCE x h		×	×	# minutes	××	×	X	×	××	×	×		MCE x RoR	××	××	8
		XX	×	XX	XX	×	××	××	××	y% MCE x h			-	None	××	×	X	×	××	×	×		MCE x RoR	××	××	8
		XX	×	×	×	×	×	××	××	y% MCE x h		×	×		××	×	×	×	××	×	×		MCE x RoR	×	××	×
		×	×	×	×	×	×	×	×	y% MCE x l		×	×		×	×	×	×	×	×	×		MCE x RoR	×	×	
Total costs		×	×	×	×	××	××	×	×		x	xx	1.	•	×	X	×	×	×	×	×		××	××	××	

## **Retail RRU**

#### Retail RRU

PROFIT AND LOSS ACCOUNT						
for the year ended 31 December 20xx						
	20xx QAR'm	20yy QAR'm				
Turnover Charges to other RRUs	xx	xx				
External turnover	xx	xx				
Total turnover	xx	xx				
Costs						
Depreciation Business sustaining	xx xx	xx xx				
Operating costs	xx	xx				
	xx	xx				
Transfer charges from other RRUs						
Wholesale Fixed Access Wholesale Fixed Core Network	xx xx	xx xx				
Wholesale Mobile Network Wholesale RRU	xx xx	xx xx				
Other	xx xx	xx xx				
Total costs	xx	xx				
Return	xx	xx				
RETURN ON MEAN CAPITAL EMPLOYED	20xx	20yy				
Manage and the construction of	QAR'm	QAR'm				
Mean capital employed  Return on mean capital employed	xx xx	xx xx				
Return on turnover	xx	xx				
STATEMENT OF MEAN CAPITAL EMPLOYED						
for the year ended 31 December 20xx	20xx	20уу				
	QAR'm	QAR'm				
Non-current assets Property, plant and equipment	xx	xx				
Investments in subsidiaries & associates	xx	xx				
Available-for-sale investments Total non-current assets	xx xx	xx xx				
Current Assets						
Inventories and stock Accounts receivable and prepayments	xx xx	xx xx				
Bank balances and cash  Total current assets		XX XX				
Accounts payable, accruals and deferred revenue Provisions for liabilities and charges Total current liabilities		xx xx xx				
Mean capital employed	xx	xx				
SUPPORTING ANALYSIS	-	<u>-</u> '				
	20xx	20уу				
for the year ended 31 December 20xx	<b>20xx</b> QAR'm	<b>20yy</b> QAR'm				
for the year ended 31 December 20xx  Statement of turnover Turnover Fixed Voice	QAR'm	QAR'm				
for the year ended 31 December 20xx  Statement of turnover Turnover Fixed Voice Voice connections Voice rentals	QAR'm xx xx	QAR'm xx xx				
for the year ended 31 December 20xx  Statement of turnover Turnover Fixed Voice Voice connections Voice rentals	QAR'm xx	QAR'm xx				
for the year ended 31 December 20xx  Statement of turnover Turnover Fixed Voice Voice connections Voice rentals Fixed calls  Turnover Fixed Data	QAR'm  xx xx xx xx	QAR'm  xx xx xx xx				
Statement of turnover Turnover Fixed Voice Voice connections Voice rentals Fixed colls Fixed Data Fixed Internet Broadband Domestic leased circuits	QAR'm  xx xx xx xx xx xx	QAR'm  xx xx xx xx xx xx				
for the year ended 31 December 20xx  Statement of turnover Turnover Fixed Voice Voice connections Voice rentals Fixed calls  Turnover Fixed Data Fixed Internet Broadband Domestic leased circuits International leased circuits	QAR'm  XX  XX  XX  XX  XX  XX  XX  XX  XX	QAR'm  xx xx xx xx xx xx xx				
Statement of turnover Turnover Fixed Voice Voice connections Voice rentals Fixed calls  Turnover Fixed Data Fixed Internet Broadband Domestic leased circuits International leased circuits Other fixed data  Turnover Fixed - other	QAR'm  xx xx xx xx xx xx xx	XX XX XX XX XX XX				
Statement of turnover Turnover Fixed Voice Voice connections Voice rentals Fixed calls  Turnover Fixed Data Fixed Internet Broadband Domestic leased circuits International leased circuits Other fixed data  Turnover Fixed - other Fixed CPE	QAR'm  XX  XX  XX  XX  XX  XX  XX  XX  XX	XX				
Statement of turnover Turnover Fixed Voice Voice connections Voice rentals Fixed calls  Turnover Fixed Data Fixed Internet Broadband Domestic leased circuits International leased circuits Other fixed data  Turnover Fixed - other Fixed CPE Fixed Other	QAR'm  XX  XX  XX  XX  XX  XX  XX  XX  XX	XX				
Statement of turnover Turnover Fixed Voice Voice connections Voice rentals Fixed calls  Turnover Fixed Data Fixed Internet Broadband Domestic leased circuits International leased circuits Other fixed data  Turnover Fixed - other Fixed CPE Fixed other  Turnover Mobile Mobile Connections	QAR'm  XX  XX  XX  XX  XX  XX  XX  XX  XX	XX				
Statement of turnover Turnover Fixed Voice Voice connections Voice rentals Fixed calls  Turnover Fixed Data Fixed Internet Broadband Domestic leased circuits International leased circuits Other fixed data  Turnover Fixed - other Fixed CPE Fixed other  Turnover Mobile Mobile Connections Mobile Subscriptions Mobile Voice - Postpaid	QAR'm  xx x	XX				
Statement of turnover Turnover Fixed Voice Voice connections Voice rentals Fixed calls  Turnover Fixed Data Fixed Internet Broadband Domestic leased circuits International leased circuits Other fixed data  Turnover Fixed - other Fixed CPE Fixed other  Turnover Mobile Mobile Voice - Postpaid Mobile Voice - Prepaid Mobile Voice - Frepaid Mobile Voice - Roaming	QAR'm	XX				
Statement of turnover Turnover Fixed Voice Voice connections Voice rentals Fixed calls  Turnover Fixed Data Fixed Internet Broadband Domestic leased circuits International leased circuits Other fixed data  Turnover Fixed - other Fixed CPE Fixed other  Turnover Mobile Mobile Connections Mobile Subscriptions Mobile Voice - Postpaid Mobile Voice - Roaming Mobile Voice - Roaming Mobile SMS - Prepaid Mobile SMS - Prepaid	QAR'm  XX  XX  XX  XX  XX  XX  XX  XX  XX	XX				
Statement of turnover Turnover Fixed Voice Voice connections Voice rentals Fixed calls  Turnover Fixed Data Fixed Internet Broadband Domestic leased circuits International leased circuits Other fixed data  Turnover Fixed - other Fixed OPE Fixed other  Turnover Mobile Mobile Subscriptions Mobile Voice - Postpaid Mobile Voice - Prepaid Mobile Voice - Roaming Mobile SMS - Postpaid Mobile SMS - Prepaid	QAR'm	XX				
Statement of turnover Turnover Fixed Voice Voice connections Voice rentals Fixed calls  Turnover Fixed Data Fixed Internet Broadband Domestic leased circuits International leased circuits Other fixed data  Turnover Fixed - other Fixed CPE Fixed other  Turnover Mobile Mobile Connections Mobile Subscriptions Mobile Voice - Postpaid Mobile Voice - Prepaid Mobile Voice - Roaming Mobile SMS - Postpaid Mobile SMS - Prepaid Mobile Data Mobile Data Mobile Data Mobile Data Mobile other	QAR'm	XX				
Statement of turnover Turnover Fixed Voice Voice connections Voice rentals Fixed calls  Turnover Fixed Data Fixed Internet Broadband Domestic leased circuits International leased circuits Other fixed data  Turnover Fixed - other Fixed OPE Fixed other  Turnover Mobile Mobile Connections Mobile Voice - Prepaid Mobile Voice - Roaming Mobile SMS - Postpaid Mobile SMS - Prepaid Mobile other  Turnover - Other Turnover - Other Turnover - Other	QAR'm	XX				
Statement of turnover Turnover Fixed Voice Voice connections Voice rentals Fixed calls  Turnover Fixed Data Fixed Internet Broadband Domestic leased circuits International leased circuits Other fixed data  Turnover Fixed - other Fixed CPE Fixed other  Turnover Mobile Mobile Connections Mobile Subscriptions Mobile Voice - Postpaid Mobile Voice - Roaming Mobile SMS - Prepaid Mobile SMS - Prepaid Mobile SMS - Prepaid Mobile Data Mobile Data Mobile Other  Turnover - Other Turnover - Other Turnover - Other Turnover - Other	QAR'm	XX				
Statement of turnover Turnover Fixed Voice Voice connections Voice rentals Fixed calls  Turnover Fixed Data Fixed Internet Broadband Domestic leased circuits International leased circuits Other fixed data  Turnover Fixed - other Fixed CPE Fixed other  Turnover Mobile Mobile Connections Mobile Subscriptions Mobile Voice - Postpaid Mobile Voice - Roaming Mobile Voice - Roaming Mobile SMS - Prepaid Mobile SMS - Prepaid Mobile Data Mobile Data Mobile other  Turnover - Other Turnover - Other Turnover - Other Turnover - Other Turnover - Other Turnover - Other	QAR'm	XX				
Statement of turnover Turnover Fixed Voice Voice connections Voice rentals Fixed calls  Turnover Fixed Data Fixed Internet Broadband Domestic leased circuits International leased circuits Other fixed data  Turnover Fixed - other Fixed CPE Fixed other  Turnover Mobile Mobile Connections Mobile Subscriptions Mobile Voice - Postpaid Mobile Voice - Roaming Mobile Voice - Roaming Mobile SMS - Prepaid Mobile SMS - Prepaid Mobile Data Mobile Other  Turnover - Other Tv services Other services  Total turnover	QAR'm	XX				
Statement of turnover Turnover Fixed Voice Voice connections Voice rentals Fixed calls  Turnover Fixed Data Fixed Internet Broadband Domestic leased circuits International leased circuits Other fixed data  Turnover Fixed - other Fixed CPE Fixed other  Turnover Mobile Mobile Connections Mobile Subscriptions Mobile Voice - Postpaid Mobile Voice - Roaming Mobile Voice - Roaming Mobile SMS - Prepaid Mobile SMS - Prepaid Mobile Data Mobile Other  Turnover - Other Ty services Other services  Total turnover	QAR'm	QAR'm  xx x	Mean Capital	Rate of Return	Cost of conital	Total operating
Statement of turnover Turnover Fixed Voice Voice connections Voice rentals Fixed calls  Turnover Fixed Data Fixed Internet Broadband Domestic leased circuits International leased circuits Other fixed data  Turnover Fixed - other Fixed CPE Fixed other  Turnover Mobile Mobile Connections Mobile Subscriptions Mobile Voice - Postpaid Mobile Voice - Roaming Mobile Voice - Roaming Mobile SMS - Prepaid Mobile SMS - Prepaid Mobile Data Mobile Other  Turnover - Other Tv services Other services  Total turnover	QAR'm  xx x	XX	Employed	(ictQ defined)	Cost of capital	and capital costs
Statement of turnover Turnover Fixed Voice Voice connections Voice rentals Fixed calls  Turnover Fixed Data Fixed Internet Broadband Domestic leased circuits International leased circuits International leased circuits Other fixed data  Turnover Fixed - other Fixed CPE Fixed Other  Turnover Mobile Mobile Connections Mobile Subscriptions Mobile Subscriptions Mobile Voice - Postpaid Mobile Voice - Roaming Mobile Voice - Roaming Mobile SMS - Prepaid Mobile Data Mobile other  Turnover - Other Ty services Other services  Total turnover  Statement of costs by category for the year ended 31 December 20xx	QAR'm  XX  XX  XX  XX  XX  XX  XX  XX  XX	QAR'm  xx x			Cost of capital QAR'm	Total operating and capital costs
Statement of turnover Turnover Fixed Voice Voice connections Voice rentals Fixed connections Voice rentals Fixed lata Fixed Internet Broadband Domestic leased circuits International leased circuits Other fixed data  Turnover Fixed - other Fixed CPE Fixed other  Turnover Mobile Mobile Connections Mobile Subscriptions Mobile Voice - Postpaid Mobile Voice - Prepaid Mobile Voice - Roaming Mobile SMS - Prepaid Mobile SMS - Prepaid Mobile SMS - Prepaid Mobile Other  Turnover - Other Turnover - Other Turnover - Other Turnover - Other Turnover - Other Turnover - Other Turnover - Other To services Other services Other services Total turnover  Statement of costs by category for the year ended 31 December 20xx  National & International outpayments National Outpayments	QAR'm  xx x	XX	Employed  QAR'm  xx	(ictQ defined)  QAR'm  y%	QAR'm RoR x MCE	and capital costs  QAR'm
Statement of turnover Turnover Fixed Voice Voice connections Voice rentals Fixed calls  Turnover Fixed Data Fixed Internet Broadband Domestic leased circuits International leased circuits International leased circuits Other fixed data  Turnover Fixed - other Fixed CPE Fixed Other  Turnover Mobile Mobile Connections Mobile Subscriptions Mobile Subscriptions Mobile Voice - Postpaid Mobile Voice - Prepaid Mobile Voice - Roaming Mobile SMS - Prepaid Mobile Data Mobile Data Mobile Other  Turnover - Other Tv senices Other senices  Total turnover  Statement of costs by category for the year ended 31 December 20xx  National & International outpayments National Outpayments National Outpayments National Outpayments	QAR'm  xx x	QAR'm  xx x	Employed  QAR'm  xx xx xx	(ictQ defined) QAR'm	QAR'm  RoR x MCE RoR x MCE RoR x MCE	and capital costs  QAR'm  xx xx xx
Statement of turnover Turnover Fixed Voice Voice connections Voice rentals Fixed centals Fixed Internet Broadband Domestic leased circuits International leased circuits International leased circuits Other fixed Other Fixed CPE Fixed other  Turnover Mobile Mobile Connections Mobile Subscriptions Mobile Subscriptions Mobile Voice - Postpaid Mobile Voice - Prepaid Mobile Voice - Roaming Mobile SMS - Prepaid Mobile SMS - Prepaid Mobile Data Mobile Other  Turnover - Other Turnover - Other Turnover - Other Total turnover  Statement of costs by category for the year ended 31 December 20xx  National & International outpayments National Outpayments International outpayments International carrier admin	QAR'm  XX  XX  XX  XX  XX  XX  XX  XX  XX	XX	Employed  QAR'm  xx xx xx xx	(ictQ defined)  QAR'm  y% y% y%	QAR'm  ROR X MCE ROR X MCE ROR X MCE xx	and capital costs  QAR'm  XX  XX  XX
Statement of turnover Turnover Fixed Voice Voice connections Voice rentals Fixed connections Voice rentals Fixed Internet Broadband Domestic leased circuits International leased circuits Other fixed data  Turnover Fixed - other Fixed CPE Fixed other  Turnover Mobile Mobile Connections Mobile Subscriptions Mobile Voice - Postpaid Mobile Voice - Prepaid Mobile Voice - Prepaid Mobile SMS - Prepaid Mobile SMS - Prepaid Mobile SMS - Prepaid Mobile Other  Turnover - Other Tv services Other services Other services  Total turnover  Statement of costs by category for the year ended 31 December 20xx  National & International outpayments National Outpayments International Outpayments International Outpayments International carrier admin  Cost of sales Sales & marketing costs	QAR'm  xx x	XX	Employed QAR'm  xx xx xx xx xx xx xx	(ictQ defined)  QAR'm  y% y% y% y%	QAR'm  ROR X MCE ROR X MCE ROR X MCE XX  ROR X MCE ROR X MCE	and capital costs  QAR'm  XX  XX  XX  XX  XX  XX
Statement of turnover Turnover Fixed Voice Voice connections Voice rentals Fixed connections Voice rentals Fixed nate Fixed Data Fixed Internet Broadband Domestic leased circuits International leased circuits Other fixed data  Turnover Fixed - other Fixed CPE Fixed other  Turnover Mobile Mobile Connections Mobile Voice - Prepaid Mobile Voice - Postpaid Mobile Voice - Postpaid Mobile SMS - Postpaid Mobile SMS - Prepaid Mobile SMS - Prepaid Mobile other  Turnover - Other Tv services Other services  Total turnover  Statement of costs by category for the year ended 31 December 20xx  National & International outpayments International Outpayments International Outpayments International Cutpayments International curpayments International carrier admin  Cost of sales Sales & marketing costs Service centre costs Call centre & other customer service costs	QAR'm  XX  XX  XX  XX  XX  XX  XX  XX  XX	XX	Employed  QAR'm  xx x	(ictQ defined)  QAR'm  y%	ROR X MCE ROR X MCE ROR X MCE XX ROR X MCE ROR X MCE ROR X MCE ROR X MCE ROR X MCE	And capital costs  QAR'm  XX  XX  XX  XX  XX  XX  XX  XX  XX
Statement of turnover Turnover Fixed Voice Voice connections Voice rentals Fixed connections Voice rentals Fixed late Fixed calls  Turnover Fixed Data Fixed Internet Broadband Domestic leased circuits International leased circuits Other fixed data  Turnover Fixed - other Fixed CPE Fixed other  Turnover Mobile Mobile Connections Mobile Voice - Postpaid Mobile Voice - Prepaid Mobile Voice - Roaming Mobile SMS - Prepaid Mobile SMS - Prepaid Mobile SMS - Prepaid Mobile Other  Turnover - Other Tv services Other services Other services Other services  Total turnover  Statement of costs by category for the year ended 31 December 20xx  National & International outpayments International Outpayments International Outpayments International Carrier admin  Cost of sales Sales & marketing costs Service centre costs Call centre & other customer service costs Owned Customer Premises Equipment	QAR'm  XX  XX  XX  XX  XX  XX  XX  XX  XX	XX	Employed  QAR'm  xx	QAR'm  y% y% y%  y% y%	ROR x MCE	and capital costs  QAR'm  XX  XX  XX  XX  XX  XX  XX  XX  XX
SUPPORTING ANALYSIS for the year ended 31 December 20xx  Statement of turnover Turnover Fixed Voice Voice connections Voice rentals Fixed calls  Turnover Fixed Data Fixed Internet Broadband Domestic leased circuits International leased circuits Other fixed data  Turnover Fixed - other Fixed CPE Fixed CPE Fixed Connections Mobile Connections Mobile Voice - Postpaid Mobile Voice - Postpaid Mobile Voice - Prepaid Mobile SMS - Postpaid Mobile SMS - Prepaid Mobile SMS - Prepaid Mobile SMS - Prepaid Mobile other  Turnover - Other TV services Other services  Total turnover  Statement of costs by category for the year ended 31 December 20xx  National & International outpayments International Outpayments International Outpayments International carrier admin  Cost of sales Sales & marketing costs Service centre costs Call centre & other customer service costs Owned Customer Premises Equipment Finance & Billing Other costs Total costs Total costs	QAR'm  xx x	AXX XX	Employed  QAR'm  xx x	(ictQ defined) QAR'm  y% y% y%  y%  y% y%	ROR X MCE ROR X MCE ROR X MCE XX  ROR X MCE	and capital costs  QAR'm  XX  XX  XX  XX  XX  XX  XX  XX  XX

Other

Wholesale Wholesale Wholesale Fixed Core Mobile Nework RRU QAR'm QAR'm QAR'm

												ſ												ſ	
Detailed Statement of Retail product costs		Total costs	Total costs (Retail plus transferred in)	sterred in)								1		Total costs transfe	rred in, excluding	Retail costs									
for the year ended 31 December 20xx			Operating	Supporting	C				Mean Ra	Rate of	Total		3	Operating	Supporting			Mana	Mean			Total			
		Revenue				Business	Depreciation	Mean Capital	_	Return capital		unit of volu	volume		excluding s (nation			ation Capital			capital		unit of Ma	Market	
			(excluding depreciation)		-	sustaining	exbeuse	Employed	Capital ( Employed de	(ictQ employed defined)	capital		(as sold)	(excluding depri	incl	ational) sustaining	ining expense	_	ed Employed	(ictQ defined)	ъ	_			
Retail product	Product code	QAR'm		Incl overneads QAR'm	QARm	QARIM	QAR'm	QAR'm	QAR'm	% QARm	QAR'm (	QAR #	# unit of usage		overneads QAR'm QA	QAR'm QAR'm	R'm QAR'm	'm QAR'm	- 1	QAR'm	QAR'm		QAR as p	er Dominano	as per Dominance defiinition
PS IN connections PS TN rentals	apc		ž ž	× ×	× ×	ž ž	××	ž ž	ž ž	y% MCE x RoR	ž ž	× ×	xx # subscribers	× ×	× ×	××	××	× ×	× ×	× ×	MCF × ROR	××	× ×	- E	
BR-ISDN connections	ghi		×			×	XX	×	×	y% MCE x Rof.			xx # subscribers	××	××	×	××				ICE x RoR	×		Ξ	
BR-ISDN rentals	ĸ		×			×	×	×	×	y% MCE x Rof			#	×	×	×	×				ICE x RoR	×		Ξ	
Fixed calls - To fixed	mno		×			×	×	×	×	y% MCE x Rol			46	×	×	×	×				ICE × RoR	×		12	
Fixed calls - To mobile	bd		×:			× i	X i	X i	× i	y% MCE x Rot			<x #="" minutes<="" td=""><td>XX II</td><td>×</td><td>ž i</td><td>×</td><td></td><td></td><td></td><td>X X Z</td><td>× i</td><td></td><td>2 5</td><td></td></x>	XX II	×	ž i	×				X X Z	× i		2 5	
ADSL - Telfual CPE Rentals - Telephones	e elec		<b>Ž</b> Š			ž \$	X	<b>\$</b> \$	ž š	y% MCE x ROI			4 4	X X	××	ž š	X X				NOR X HOL	ž \$		± ≥	
Postpaid connections	2 4		€ \$			₹ \$	××	× ×	<b>:</b>	y% MCF × RoF			t #	XX X	×××	<b>:</b>	××				CF × ROR	€ \$		<b>6</b> 8	
Postpaid calls - On net			: ×			: ×	× ×	: *	: :	v% MCE x RoF			± #	×××	: ×	: :					ICE x RoR	<b>\$</b>		, <u>9</u>	
Prepaid calls - To fixed			í ×			<b>X</b>	: ×	<b>*</b> *	<b>*</b> *	v% MCE x RoF				×	: ×	×	í ×				ICE x RoR	×		9	
Prepaid calls - To international	etc		×			×	×	×	×	v% MCE x Rok			72	×	×	×	×				ICE × RoR	×		5	
Yellow Pages	etc		ž			ž	×	×	ž	v% MCE x Rof			: 2	×	×	ž	×				ICE × RoR	×		· ×	
TV, bradband and PSTN Line tariff bundle	etc		×			×	×	×	×	y% MCE x RoF.				×	××	×	×				ICE x RoR	×		8	
etc	etc		×			×	×	×	×	y% MCE x Rof			×	×	×	×	×				ICE x RoR	×	×		
Total costs			xx	xx xx	xx	××	×	xx	××	xx	××	××		×	××	xx	xx	xx xx	××		×	×	×		
																							İ		
Statement of Retail common and direct costs																									
for the year ended 31 December 20xx																									
	IedO					Total	letails of products																		
	8		ion Mean Capital	tal Rate of Return	Cost of capital	operating and	that the costs are																		
	oedep oedep	n €				ş	common to																		
	AO O	QAR'm QAR'm	QARm	QAR'm	QARm	QARm																			
Common retail cost pools																									
All national retail products			×		RoR x																				
All mobile products			ž i		RoRx																				
All business services and leased lines			× ×		Rok ×																				
New mobile subscriptioms (pre and post paid)		×	×	xx x,		×																			
General promotion A			×		RoR x	×	Relevant products in A: ADSL, triple play etc	ι A: ADSL, triple μ	lay etc																
General promotion B			×		RoR x	×	Relevant products in	ו B: Mobile data, ו	MMS etc																
(list) etc																									
Total costs of general (common) retail costs		××	×	××	×	×																			
Direct cost of retail products (excluding common retail costs), including the network wholesale costs of production, excluding general costs	etail costs), including the netw	ork wholesale costs	ts of production,	excluding general	costs																				
Retail product	Product code																								
PSTN connections	apc		ž š		X A G																				
BR-ISDN connections	ig.		ž ž		RoRx																				
BR-ISDN rentals	ĸ		×		RoR x																				
Fixed calls - To fixed	mno		×		RoR																				
ADSI - rental	<u> </u>		žž		X 202																				
CPE Rentals - Telephones	etc		×		RoRx																				
Postpaid connections	etc		×		RoR x																				
Postpaid calls - On net	etc		×		RoR c																				
Prepard calls - 10 fixed	etc		× ×		X 20X																				
Yellow Pages	etc	×	ŧ ×	xx xx	% RoR x MCE	×																			
etc	etc																								
(iist) Total costs of direct retail products' costs		XX	××	XX	XX	XX																			

# Other RRU

# Other RRU

Mean capital employed

PROFIT AND LOSS ACCOUNT		
for the year ended 31 December 20xx		
	20xx	20yy
	QAR'm	QAR'm
Turnover		
Charges to other RRUs	XX	XX
External turnover	XX	XX
Other income	XX	XX
Total turnover	xx	xx
Costs		
Depreciation	xx	xx
Business sustaining	XX	XX
Operating costs	XX	XX
External charges (outpayments)	XX	XX
external orial good (outpaymonto)	xx	xx
Transfer charges from other PPIIs		
Transfer charges from other RRUs Wholesale Fixed Access	VV	VV
Wholesale Fixed Access Wholesale Fixed Core Network	XX	XX
	XX	XX
Wholesale Mobile Network	XX	XX
Wholesale RRU	XX	XX
Retail	XX	XX
	xx	ХХ
Total costs	xx	xx
Return	xx	XX
TO COLIT	***	
RETURN ON MEAN CAPITAL EMPLOYED		_
RETURN ON MEAN CAPITAL EMPLOYED		– 20yy
	QAR'm	– 20yy QAR'm
RETURN ON MEAN CAPITAL EMPLOYED  Mean capital employed		_ 20yy
	QAR'm	– 20yy QAR'm
Mean capital employed	QAR'm xx	– 20yy QAR'm xx
Mean capital employed Return on mean capital employed	QAR'm xx xx	– 20yy QAR'm xx xx
Mean capital employed  Return on mean capital employed  Return on turnover  STATEMENT OF MEAN CAPITAL EMPLOYED	QAR'm xx xx	– 20yy QAR'm xx xx
Mean capital employed Return on mean capital employed Return on turnover	QAR'm  XX  XX  XX	- 20yy QAR'm xx xx xx xx
Mean capital employed  Return on mean capital employed  Return on turnover  STATEMENT OF MEAN CAPITAL EMPLOYED	QAR'm  xx  xx  xx  20xx	20yy QAR'm xx xx xx xx
Mean capital employed  Return on mean capital employed  Return on turnover  STATEMENT OF MEAN CAPITAL EMPLOYED	QAR'm  XX  XX  XX	20yy QAR'm xx xx xx xx
Mean capital employed  Return on mean capital employed  Return on turnover  STATEMENT OF MEAN CAPITAL EMPLOYED  for the year ended 31 December 20xx	QAR'm  xx  xx  xx  20xx	20yy QAR'm xx xx xx xx
Mean capital employed  Return on mean capital employed  Return on turnover  STATEMENT OF MEAN CAPITAL EMPLOYED  for the year ended 31 December 20xx  Non-current assets  Property, plant and equipment	QAR'm  xx  xx  xx  20xx	20yy QAR'm xx xx xx xx
Mean capital employed  Return on mean capital employed  Return on turnover  STATEMENT OF MEAN CAPITAL EMPLOYED  for the year ended 31 December 20xx  Non-current assets	QAR'm  XX  XX  XX  AX  AX  AX  AX  AX  AX  A	20yy QAR'n  XX  XX  XX   XX  QAR'n
Mean capital employed  Return on mean capital employed  Return on turnover  STATEMENT OF MEAN CAPITAL EMPLOYED  for the year ended 31 December 20xx  Non-current assets  Property, plant and equipment Investments in subsidiaries & associates	QAR'm  XX  XX  XX  QAR'm  20xx  QAR'm	20yy QAR'n  xx  xx  xx  xx  xx  xx  xx  xx  xx
Mean capital employed  Return on mean capital employed  Return on turnover  STATEMENT OF MEAN CAPITAL EMPLOYED  for the year ended 31 December 20xx  Non-current assets  Property, plant and equipment	QAR'm  XX  XX  XX  XX  AXX  AXX  AXX  AXX	20yy QAR'n  xx  xx  xx  xx  xx  xx  xx  xx  xx
Mean capital employed  Return on mean capital employed  Return on turnover  STATEMENT OF MEAN CAPITAL EMPLOYED  for the year ended 31 December 20xx  Non-current assets  Property, plant and equipment Investments in subsidiaries & associates  Available-for-sale investments	QAR'm  XX  XX  XX  ZOXX  QAR'm  XX  XX  XX  XX	20yy QAR'n  xx  xx  xx  xx  xx  xx  xx  xx  xx
Mean capital employed Return on mean capital employed Return on turnover  STATEMENT OF MEAN CAPITAL EMPLOYED for the year ended 31 December 20xx  Non-current assets Property, plant and equipment Investments in subsidiaries & associates Available-for-sale investments Total non-current assets  Current Assets	QAR'm  XX  XX  XX  XX   20xx  QAR'm  XX  XX  XX  XX  XX  XX  XX	20yy QAR'n  xx  xx  xx  xx  xx  xx  xx  xx  xx
Mean capital employed Return on mean capital employed Return on turnover  STATEMENT OF MEAN CAPITAL EMPLOYED for the year ended 31 December 20xx  Non-current assets Property, plant and equipment Investments in subsidiaries & associates Available-for-sale investments Total non-current assets  Current Assets Inventories and stock	QAR'm  XX  XX  XX   Z0xx  QAR'm  XX  XX  XX  XX  XX  XX  XX  XX  XX	20yy QAR'n  xx  xx  xx  xx  xx  xx  xx  xx  xx
Mean capital employed Return on mean capital employed Return on turnover  STATEMENT OF MEAN CAPITAL EMPLOYED for the year ended 31 December 20xx  Non-current assets Property, plant and equipment Investments in subsidiaries & associates Available-for-sale investments Total non-current assets Current Assets Inventories and stock Accounts receivable and prepayments	QAR'm  XX  XX  XX  XX   20xx  QAR'm  XX  XX  XX  XX  XX  XX  XX	20yy QAR'n  xx  xx  xx  xx  xx  xx  xx  xx  xx
Mean capital employed  Return on mean capital employed  Return on turnover  STATEMENT OF MEAN CAPITAL EMPLOYED  for the year ended 31 December 20xx  Non-current assets  Property, plant and equipment Investments in subsidiaries & associates  Available-for-sale investments  Total non-current assets	QAR'm  XX  XX  XX  ZOXX QAR'm  XX  XX  XX  XX  XX  XX  XX  XX  XX	20yy QAR'm  XX  XX  XX  XX   ZOyy QAR'm  XX  XX  XX  XX  XX  XX  XX  XX  XX
Mean capital employed Return on mean capital employed Return on turnover  STATEMENT OF MEAN CAPITAL EMPLOYED for the year ended 31 December 20xx  Non-current assets Property, plant and equipment Investments in subsidiaries & associates Available-for-sale investments Total non-current assets Current Assets Inventories and stock Accounts receivable and prepayments Bank balances and cash Total current assets	QAR'm	20yy QAR'n  xx  xx  xx  xx  xx  xx  xx  xx  xx
Mean capital employed  Return on mean capital employed  Return on turnover  STATEMENT OF MEAN CAPITAL EMPLOYED  for the year ended 31 December 20xx  Non-current assets  Property, plant and equipment Investments in subsidiaries & associates  Available-for-sale investments  Total non-current assets  Current Assets Inventories and stock  Accounts receivable and prepayments  Bank balances and cash	QAR'm	20yy QAR'm  xx  xx  xx  xx  xx  xx  xx  xx  xx

ХX

ХX

# **Reconciliation with Statutory Accounts: Income Sheet**

# **Reconciliation with Statutory Accounts: Income Statement**

for the year ended 31 December 20xx			
	Revenue QAR'm	Total costs QAR'm	Return QAR'n
RRU			
Wholesale Fixed Access	xx	xx	xx
Wholesale Fixed Core	XX	XX	XX
Wholesale Mobile	xx	xx	XX
Retail	xx	xx	XX
Other RRU	XX	xx	XX
Total as per regulatory Separated Financial Statements	xx	xx	XX
Adjustments			
Elimination of inter Business Unit transfer charges			
Wholesale Fixed Access	xx	xx	XX
Wholesale Fixed Core	XX	xx	XX
Wholesale Mobile	XX	XX	XX
Retail	XX	XX	XX
Wholesale RRU	XX	XX	XX
Other	XX	XX	XX
	ХX	ХX	XX
RAS items excluded (redundancy, LT interest etc)			
Excluded items A (not included in any RRU)	XX	XX	XX
Excluded items B (not included in any RRU)	XX	XX	XX
Total excluded items	xx	ХX	XX
Depreciation adjustments due to asset revaluations		XX	
Efficiency adjustments (CESP)			
Wholesale Fixed Access	-	xx	
Wholesale Fixed Core	-	xx	
Wholesale Mobile	-	XX	
Retail	-	xx	
Wholesale RRU	-	XX	
Other	-	XX	
Total as per Separated Financial Statement (including adjustments)	-	XX	
Audited Accounts for the year ended 31 December 2009	Revenue	Total costs	Retur
,	QAR'm	QAR'm	QAR'r
Period from 01 January 2009 to 31 December 2009	xx	xx	хх
Reveue A	XX		
Reveue B	XX		

### **Reconciliation with Statutory Accounts: Balance Sheet**

#### Reconciliation with Statutory Accounts: Balance Sheet

Difference

											Accounts	Provisio
	20xx		Investments in	Other	Amounts	Inventories	Accounts receivable	Bank	Bank	Amounts due to	payable,	for
	Total		subsidiaries &	investments	due from	and stock	and	balances		related	accruals	liabilitie
		equipment	associates		group		prepayments	and cash	derivatives	parties	and deferred revenue	and charge
	QAR'm	QAR'm	QAR'm	QAR'm	QAR'm	QAR'm	QAR'm	QAR'm	QAR'm	QAR'm	QAR'm	QAR'm
MEAN CAPITAL EMPLOYED OF THE RRUS												
RRU												
Wholesale Fixed Access	xx	xx				xx	xx	xx			xx	>
Wholesale Fixed Core	xx	XX				XX	xx	XX	200111	ne =0	xx	>
Wholesale Mobile	xx	xx	a:	ssume =0		XX	xx	XX	assui	iie =u	xx	>
Retail	xx	xx				xx	xx	XX	1		xx	>
Wholesale RRU	XX	XX				XX	xx	XX			xx	>
Other	XX	XX	xx	XX		XX	XX	XX	XX	XX	XX	>
Total as per Separated Financial Statements	xx	xx	xx	xx	xx	xx	xx	xx	xx	xx	xx	х
Adjustments												
Excluded items not in RRU (goodwill, minority interests etc., as	required)											
Item A	xx	XX	xx	xx	XX	XX	xx	XX	XX	XX	xx	2
Item B	XX	xx	xx	xx	XX	xx	xx	XX	xx	XX	xx	
Item C	XX	XX	xx	xx	XX	XX	xx	XX	XX	XX	xx	)
etc	XX	XX	xx	XX	XX	XX	xx	XX	XX	XX	xx	)
Fixed asset revaluations		xx										
_												
	xx	xx	xx	xx	xx	xx	xx	xx	xx	xx	xx	х
Fotal as per Historic Separated Financial Accounts (including adju:	xx	XX	xx	xx	xx	xx	xx	xx	xx	xx	xx	x
Audited Accounts												
	20xx											
or the year ended 31 December 2009	Total QAR'm											
Shareholders' funds as in the Annual Report												
Opening balance as at 1 January 2009	xx	xx	xx	xx	xx	xx	xx	xx	xx	xx	xx	2
Closing balance as at 31 December 2009	xx	xx	xx	XX	XX	XX	xx	XX	XX	XX	XX	
Average	XX	XX	XX	XX	XX	XX	XX	XX	XX	XX	XX	

0.0

#### **Network cost statement**

#### **Network cost statement**

or the year ended 31 December 20xx		Network compor	nent	t					~										
Total cost Cost per unit			X Internation	ХХ	x x PSTN tranmission	≥ xx xx	X X xDSL transmission	etc xx xx	X X Access Sites: BTS & Node B	X X Access nodes: BSC & RNC	X X Radio access transmission	X X Core Transmission	X X Core equipment	X X SMS platforms	etc xx xx	xx E side copper	X X D side copper	X X PSTN line card	xx etc
Route factor (usage) or percentage																			
Retail product	Product code	_																	
PSTN rentals BR-ISDN rentals Fixed calls - To fixed Fixed calls - To mobile ADSL - rental Postpaid calls - On net Prepaid calls - To fixed	abc def etc etc etc etc		x x x x x x	x x x x x x	x x x x x x	x x x x x x	x x x x x x	x x x x x x	x x x x x x	x x x x x x	x x x x x x	x x x x x x	x x x x x x	x x x x x x	x x x x x x	x x x x x	x x x x x x	x x x x x x	x x x x x x
Prepaid calls - To international	etc etc		X	X	X	X	X	X	X	X	X	X	X	X	X	X	X	X	X
etc	etc		Х	Х	Х	Х	Х	Х	х	Х	Х	Х	Х	Х	х	Х	Х	Х	Х
Vholesale product	-																		
	pqr etc etc etc etc etc		x x x x x x	x x x x x x	x x x x x x	x x x x x x	x x x x x x	x x x x x x	x x x x x x	x x x x x x	x x x x x x	x x x x x x	x x x x x x	x x x x x x	x x x x x x	x x x x x	x x x x x x	x x x x x x	x x x x x x
Conveyance (cost of production) usage factor above times unit cost of elem	nent)																		
Retail product																			
PSTN rentals BR-ISDN rentals Fixed calls - To fixed Fixed calls - To mobile ADSL - rental Postpaid calls - On net Prepaid calls - To fixed Prepaid calls - To international etc	abc def etc etc etc etc etc etc etc etc		x x x x x x x	x x x x x x x	x x x x x x x	x x x x x x x	x x x x x x x	x x x x x x x x	x x x x x x x	x x x x x x x	x x x x x x x x	x x x x x x x	x x x x x x x x	x x x x x x x x	x x x x x x x	x x x x x x x x	x x x x x x x x	x x x x x x x x	x x x x x x x x
Vholesale product																			
Mobile termination to pre paid Mobile termination to post paid Fixed line termination Call to directory enquiries Call to emergency services	pqr etc etc etc etc		X X X X	x x x x	x x x x	x x x x	X X X X	x x x x	x x x x	x x x x	x x x x	x x x x	x x x x	x x x x	x x x x	x x x x	x x x x	x x x x	x x x x

# Transfer charge summary report

## Transfer charge summary report

for the year ended 31 December 20xx

from RRU

Retail Wholesale RRU Other

Wholesale Fixed Access Wholesale Fixed Core Wholesale Mobile

То	Wholesale Fixed Access	Wholesale Fixed Core	Wholesale Mobile	Retail	Wholesale RRU	Other
		Х	Х	Х	Х	Х
	Х		Х	Х	Х	Х
	Х	Х		Х	Х	Х
	х	Х	Х		Х	Х
	X X X X	Х	Х	Х		Х
	Х	Χ	Х	Х	Х	